



# . IN THIS. Catalog

| Jacarog                                  |                   |
|--|-------------------|
| Why Playgrounds by SRP?                  | 2                 |
| What's New?                              | 10                |
| Inspiration Gallery                      | 14                |
| Themes                                   | 40                |
| Ages 5-12                                | 48                |
| Steel                                    | 50                |
| Ramp                                     | 56                |
| Active                                   | 58                |
| Recycled                                 | 59                |
| Ages 2-12                                | 62                |
| Steel<br>Ramp                            | 64<br>71          |
| Recycled                                 | 73                |
| Ages 2-5                                 | 76                |
| Steel                                    | 78                |
| Recycled                                 | 82                |
| KidCenters                               | 85                |
| Ages 6-23 Months                         | 86                |
| Structures                               | 88<br>93          |
| Infant Play Centers<br>Panels            | 93                |
| Decks & Independent                      | 95                |
| Components                               | 96                |
| Slides                                   | 98                |
| Tunnels                                  | 101               |
| Climbers<br>Overhead Events              | 102<br>106        |
| Connectors & Bridges                     | 111               |
| Stairs & Ramps                           | 113               |
| Roofs & Decks                            | 114               |
| Panels Tannara                           | 116               |
| Panel Toppers                            | 121<br><b>122</b> |
| Independent Play Swings                  | 123               |
| Musical Play                             | 128               |
| Dramatic Play                            | 130               |
| Social, Creative, Sand, & Water          | 132               |
| Climbers<br>Slides                       | 133<br>138        |
| Overhead Ladders                         | 139               |
| Stainless Steel Series                   | 142               |
| Motion Play                              | 144               |
| Balance Events Sports Play & Accessories | 146<br>147        |
| Physical Fitness                         | 148               |
| Complete Your Space                      | 152               |
| Shade                                    | 153               |
| Shelter, Skyspan                         | 154               |
| Indoor Playgrounds                       | 155               |
| Site Amenities<br>Bleachers              | 156<br>157        |
| Dog Play                                 | 157               |
| Surfacing                                | 160               |
| Borders                                  | 161               |
| Warranty, How to Buy                     | 162               |
| Colors & Options                         | 164               |



# • PLAYGROUND • Materials

At Superior, we only use quality playground materials
— whether purchasing a **steel** or **recycled** structure.

Manufactured at our west Georgia manufacturing facility, **our playgrounds are proudly made in the USA.** Our

playgrounds are built to last and will provide fun for years to come.

#### A. UV Ray-Blocking Shade

Our shade fabric blocks 91% – 98% of harmful UV rays, depending on the color you have chosen to accompany your play structure. Some of our fabric choices are CFM certified. See page 164 for more information.

#### **B. Powder Coated Galvanized Steel Posts**

Best in the industry, our steel posts are coated with 3 mils of zinc rich primer and 3 mils of superdurable powder coat. These 6 mils protect your playground from discoloration from the sun and salt (in coastal regions).

#### **C. Improved Post Caps**

It's more than a pretty post cap. This super-tough post cap is designed to better restrict water access to protect and extend the life of your posts.

#### **D. Punched Steel Decking**

SRP's decks are formed from 12-gague hot-rolled steel body. The decks are then finished with a PVC textured coating for increased foot traction and support.

#### **E. Rotationally-molded Plastics**

Plastics for our slides, tubes, climbers, and such are made of 3/8" thick low density polyethylene (LDPE). Superior's plastics are also armed with anti-static inhibitors and UV stabilization to reduce fading.

#### F. Stainless Steel Hardware

The hardware and fasteners we use on playgrounds are stainless steel; very limited exceptions apply. To allow for efficient installation, all hardware is packaged and labeled individually.

#### **G. HDPE Panels**

Our strong 3/4" thick, textured high density polyethylene material is used on activity panels, signs, tables, and even some climbers. The HDPE panels are UV stabilized to remain bright and colorful for years of use.



# • REIMAGINE PLAY WITH OUR LINE OF •

# Recycled Playgrounds



# Recycled



Every **pound** of recycled plastic lumber equates to 8 recycled milk jugs.

The structural components of our recycled playgrounds are made from reclaimed postconsumer plastic products such as milk jugs, other beverage containers, plastic bags, and many other everyday objects you probably have in your own home.

## Reliable

Our structures are reliable year after year. We have added UV additives to prevent deterioration from the sun, but also our vandal resistant lumber is designed to prevent rotting and splinters for a minimum of 15 years. Our warranty is one of the best in the recreational products industry.

## Recreation

We create a product that celebrates recreation! As a Superior product, we use the knowledge gained from our 25 years of manufacturing experience in every recreation space to create an environment that is built for fun, quality, and safety. Products are enjoyed from ages 6 months and can be designed for any budget!



## Why is phasing beneficial to you?

A small segment of your playground is installed at a time allowing facilities that have limited funds to satisfy their immediate play needs while keeping their larger playground goals well within reach. Structures can be developed in as many phases as needed to accommodate your budget.



# New **Products**

#### **INNOVATIVE & INSPIRING**

We're always hard at work to bring you the latest and most innovative playground equipment in the industry. We have a special treat for you! Here is a look at the fresh batch of free-standing events, components, and new recycled playgrounds for all age groups.

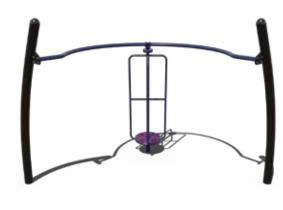
## Components

#### p. 96-121

Update your playground equipment with the latest components like the new Sonic Spinner!







**Tire** p. 103

Lily Pad Weave p. 111

Sonic Spinner p. 107

Now available in multiple deck heights!

# Ages 6-23 Months

p. 86-95





Modular Tot-Trek p. 91 Designed to meet your budget!

# Dog Play

#### p. 158-159

All new recycled dog play packages, components, and site amenities for your dog parks!



Components see more on p. 158



Packages see more on p. 159

# **Independent Play**

#### p. 122-151

We are keeping children challenged and safe. These new independent events will encourage additional socialization on the playground.



**Bag Toss Game** 

p. 147




**Bubble Storm Climber** p. 133



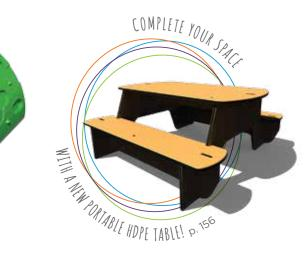
**Bear Rider** 

p. 144



**Kiddie Kave** 

p. 135





Air Glider

p. 142



**Gravity Bowl** 

p. 142



**Rota Bounce** 

p. 142

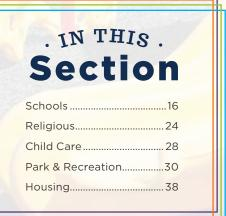


# Inspiration Gallery

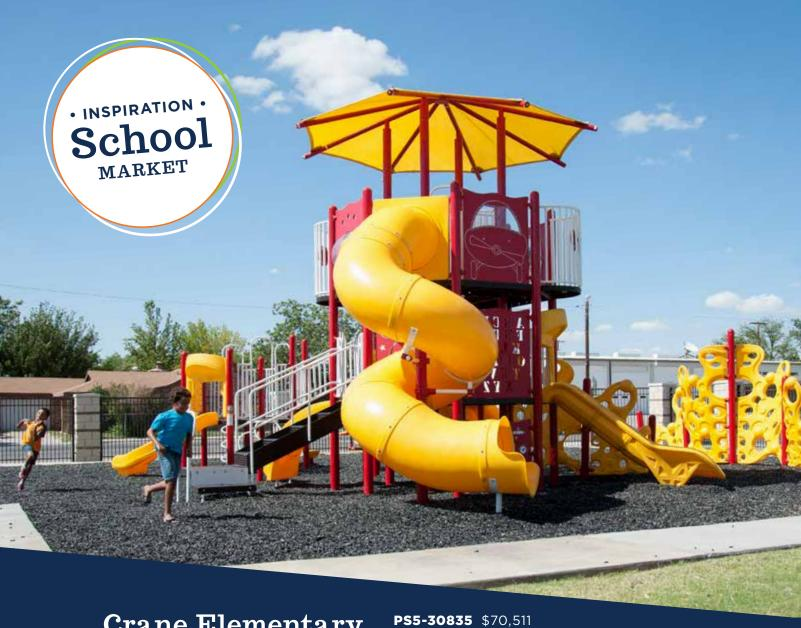
#### **GET INSPIRED!**

SRP Playgrounds give children an opportunity to let their imaginations soar on the playground while engaging in social, emotional, and physical development. Together, we can create spaces where friendships are made and memories are created. Turn the page to look at our inspiration gallery and find out how you can play. relax. live.









# Crane Elementary

CRANE, TEXAS SOLD BY: PLAYGROUNDS, ETC.

Studies show children need play. At Crane Elementary, teachers love letting students out for recess on this playground for **5-12 year olds**. The students like engaging with other children on the **swings** and several play panels. Children develop hand-eye coordination on the climbers and overhead events. After recess, the students are ready to focus on their coursework.

### **SIMILAR STRUCTURES**



## PS3-31897 | PS5-31897

Capacity: 50-65 Use Zone: 39' x 38' | 42' x 41'



#### PS3-31616 | PS5-31616

Capacity: 35-50

Use Zone: 42' x 37' | 45' x 39' Actual Size: 30' x 25' | 33' x 27'















# Candil Jacaranda

PLANTATION, FLA.
SOLD BY: SOUTHERN RECREATION

This environment gives children ages 2-5 and 5-12 the recess they need. The many physical and dramatic play pieces get them recharged to grow their minds in the classroom. Climbers strengthen their core, the Trike Track works their lower body, and the gas station encourages dramatic play.

SIMILAR STRUCTURES



#### PS3-31664 | PS5-31664

Capacity: 30-50

Use Zone: 43' x 25' | 43' x 27' Actual Size: 31' x 13' | 31' x 15'



#### PS3-31670 | PS5-31670

Capacity: 20-25

Use Zone: 31' x 31' | 33' x 32' Actual Size: 19' x 19' | 21' x 20'















# Chaparral Elementary

DEMING, N.M. SOLD BY: PLAY! **PS5-31496** \$95,549; ages 5-12 **PA5-30830** \$26,208; ages 5-12

Students at Chaparral Elementary enjoy recess on this inclusive playground! Their little bodies get quite the workout from crossing **bridges** and going through **crawl tunnels** to get to **panels** and **slides** on the **steel structure**. **Climbers**, **log roll**, and **bouncy bounce** grow motor skills on the active structure under the **shade**.

SIMILAR STRUCTURES



#### PS5-31914

Capacity: 70-72 Use Zone: 55' x 4

Use Zone: 55′ x 44′ Actual Size: 43′ x 32′



#### PS5-31916

Capacity: 80-84
Use Zone: 73' x 44'
Actual Size: 61' x 32'















# Beaches Episcopal School

JACKSONVILLE, FLA. SOLD BY: SOUTHERN RECREATION

**PS3-31388** \$16,023

Children **5-12 years old** enjoy age-appropriate play on this structure. At this age, they can enjoy a view from above in the **bubble panel**, hand-eye coordination is taught on the **lily pad bridge**, and arm muscles are strengthened on the **over-under overhead ladder**. After they **slide** off, there is the **triple toss** and other **play panels** encouraging social interaction.

SIMILAR STRUCTURES



#### PS3-31531-1 | PS5-31531-1

Capacity: 40-50

Use Zone: 30' x 35' | 32' x 39'



#### PS3-31791 | PS5-31791

Capacity: 20-30

Use Zone: 27' x 25' | 28' x 26' Actual Size: 15' x 13' | 16' x 14'















King Jesus Church

MIAMI, FLA. SOLD BY: KORKAT

This play environment showcases SRP's ability to create spaces for children ages 2-5 and 5-12. The multiple climbers on this site engage children's growing muscle groups. Under the deep rung arch, there is a store front panel encouraging dramatic play along with other component pieces.

SIMILAR STRUCTURES



#### PS3-31414 | PS5-31414

Capacity: 30-35

Use Zone: 33' x 32' | 37' x 33



#### PS3-31506 | PS5-31506

Capacity: 30-35

Use Zone: 22' x 42' | 44' x 22'

Actual Size: 10' x 30' | 32' x 20'













# Immanuel Baptist

ODESSA, TEXAS SOLD BY: PLAYGROUNDS, ETC.

**PS5-28662** \$31,351; ages 5-12 **PS3-29184-1** \$8,482; ages 2-5

Need a complete play environment for 2-12 year olds? Look here for inspiration! This space is complete with climbers, slides, and dramatic panels that help to promote physical, social, and cognitive development. To stay protected from the Texas sun, we also installed our modular and square hip shade structures along with custom site amenities.

SIMILAR STRUCTURES



#### PS3-31722 | PS5-31722

Capacity: 25-35

Use Zone: 27' x 35' | 29' x 37



#### PS3-31639 | PS5-31639

Capacity: 20-30

Use Zone: 35' x 25' | 38' x 26' Actual Size: 23' x 13' | 26' x 14'









# Episcopal Children's Services

JACKSONVILLE, FLA. SOLD BY: SOUTHERN RECREATION

This playground, located in Jacksonville, Fla., is a great example for age-appropriate play for children 2-5 years old. Little ones can play the piano on the interactive music panel. Children can drive from the steering wheel on the top deck, and learn to spell from the spelling panel. From physical to musical to dramatic play, this environment packs a big punch in a small space.





#### PS3-31073 | PS5-31073

Age: 2-5 Capacity: 20-25

Use Zone: 25' x 22' | 26' x 23



#### PS3-31891 | PS5-31891

Age: 2-5 Capacity: 20-25

Use Zone: 28' x 24' | 30' x 24'









srpplayground.com 29







# **Morrison Park**

LAKE JACKSON, TEXAS **SOLD BY: KRAFTSMAN**  **PS5-30835-1** \$72,169

Lake Jackson was in need of a new ADA accessible 3-level playground with an SRP exclusive swing frame with shade! Parents are happy to bring their children to Morrison Park to run and play on this new structure. This environment features include the **spiral tube slide**, many play panels, and two bubble climbers.

#### **SIMILAR STRUCTURES**



#### PS3-31897 | PS5-31897

Capacity: 50-65

Use Zone: 39' x 38' | 42' x 41' Actual Size: 27' x 26' | 30' x 29'

#### PS3-31563 | PS5-31563

Capacity: 25-40

Use Zone: 40' x 38' | 43' x 40' Actual Size: 28' x 26' | 31' x 28'













Nottaway Swim Club

ATLANTA, GA.

When kids **aged 5-12** need a break from the swim team at Nottaway Swim Club, they climb up to this modern recycled structure! There, they are greeted with dramatic play panels, two slides, along with a couple of climbers. Like this but want some added play value? Pairs perfectly with our dramatic play houses on pages 130-131.

SIMILAR STRUCTURES



#### R3-10052

Capacity: 25-30 Use Zone: 45' x 30' Actual Size: 33' x 18'



#### R3-20103

Capacity: 30-35 Use Zone: 38' x 33' Actual Size: 26' x 21'















# Big Lake Park

BIG LAKE, TEXAS SOLD BY: PLAYGROUNDS, ETC. **PS5-97003** \$23,437

Families come from all directions for children to play on a site like this at Big Lake Park. The children will grow motor skills on the **lily pad climber** and **bridge**, and expand their brains on play panels. Don't overlook the swings, fire truck spring rider, and other motion play items. Superior site amenities and modular shade complete the space.

**SIMILAR STRUCTURES** 



#### PS3-31905 | PS5-31905

Capacity: 20-35

Use Zone: 30' x 30' | 33' x 31



#### PS3-31908 | PS5-31908

Capacity: 35-50

Jse Zone: 35' x 30' | 39' x 31'













Actual Size: 23' x 18' | 27' x 19'



# Hastings Community Rec. Center

JACKSONVILLE, FLA. SOLD BY: SOUTHERN RECREATION

**R3-10186** \$58,903

This community was in need of a new playground for children to play on after school and on the weekends, so they called on SRP! We answered the call and provided a knock out playground full of climbers, panels, a spiral and triple chute slide, balance beam for balance agility, and many more challenging events.

SIMILAR STRUCTURES



#### R3-20128

Capacity: 45-50
Use Zone: 45' x 34'

















Capacity: 35-40
Use Zone: 39' x 37'
Actual Size: 27' x 25'



# **Cross Water**

JACKSONVILLE, FLA. SOLD BY: SOUTHERN RECREATION

Children in this residential community have two great SRP playgrounds to choose from. Parents relax on the site amenities under the shade while their children play. Children are safely entertained by the climbers, overhead ladders, and panels. Things get dramatic when they use the puppet show panel!

# SIMILAR STRUCTURES



#### PS3-31550 | PS5-31550

Capacity: 15-25

Use Zone: 30' x 27' | 32' x 28' Actual Size: 18' x 15' | 20' x 16'



#### PS3-30163-2 | PS5-30162-2

Capacity: 30-40

Use Zone: 33' x 30' | 36' x 31' Actual Size: 21' x 18' | 24' x 19'

















# Sandcastle

SIESTA KEY, FLA. Located in beautiful Siesta Beach, we custom designed this sandcastle themed structure. Children ages 5-12 love exploring the sandcastle and sand bucket elements of this structure. The color of the top of the sandcastle was custom designed to perfectly match the iconic white sand of Siesta Beach.









Get your sunscreen ready because this lifeguard themed play structure is a real life saver! Children ages 2-5 love letting their imaginations run wild as they visualize being lifeguards.

# Lifeguard

SIESTA KEY, FLA.



















# Barn

JACKSONVILLE, FLA. Get your boots ready to step onto the farm with our recycled barn theme structure! This fun structure is located at Sheffield Regional Park in Jacksonville, Fla. and is used by children ages 5-12 years old. The farm boasts everything from swings, slides, climbers, and even a tractor structure! Scan the QR code for more pictures.









This overall design concept features two recycled "dueling" ships (second ship not pictured), which is a unique element that no other community has. Moreover, this play environment has an extensive drainage system that keeps the play area high and dry. Members of the Palencia community as well as the adjoining school, Palencia Elementary, use the playground daily.

# Pirate Ship

ST. AUGUSTINE, FLA.

#### **ADDITIONAL** VIEWS

















## **SRPFX-50014A Rocket Ship**

Age Range Use Zone Fall Height Timber Count ADA MSRP SRPFX-50014A 74 50' x 46' **√** \$72,095





## **SRPFX-50007 Police**

| Structure                       | Capacity | Age Range | Use Zone                    | Fall Height | Timber Count | ADA          | MSRP              |
|---------------------------------|----------|-----------|-----------------------------|-------------|--------------|--------------|-------------------|
| • • • • • • • • • • • • • • • • |          |           | • • • • • • • • • • • • • • |             |              |              | • • • • • • • • • |
| SRPFX-50007                     | 76       | 5 - 12    | 48.5' x 35.3'               | 10'         | n/a          | $\checkmark$ | \$39,221          |





## R3FX-30003 Caboose

| Structure                 | Capacity                | Age Range | Use Zone       | Fall Height | <b>Timber Count</b>           | Recycled Lumber | ADA      | MSRP             |
|---------------------------|-------------------------|-----------|----------------|-------------|-------------------------------|-----------------|----------|------------------|
| • • • • • • • • • • • • • | • • • • • • • • • • • • |           |                |             | • • • • • • • • • • • • • • • |                 |          |                  |
| R3EX-30003                | 24                      | 2 - 12    | 28 25' x 24 3' | 10′         | n/a                           | Approx 1720 lbs | <b>√</b> | \$13 <i>4</i> 27 |



## **R3FX-30002 Steam Engine**

| Structure                 | Capacity              | Age Range | Use Zone                  | Fall Height               | Timber Count                    | Recycled Lumber    | ADA             | MSRP     |
|---------------------------|-----------------------|-----------|---------------------------|---------------------------|---------------------------------|--------------------|-----------------|----------|
| • • • • • • • • • • • • • | • • • • • • • • • • • |           | • • • • • • • • • • • • • | • • • • • • • • • • • • • | • • • • • • • • • • • • • • • • |                    | • • • • • • • • |          |
| R3FX-30002                | 37                    | 2 - 5     | 34' x 21'                 | 3′                        | n/a                             | Approx. 1,965 lbs. | $\checkmark$    | \$14,594 |

**46** Playgrounds | 800.327.8774 | Visit us online for exclusive resources! srpplayground.com 47

# 5-12 Year Olds

# ESCAPE THE BORING. IMAGINE THE ADVENTURE.

Check out our play structures designed for children 5-12 years old! They are perfect for helping children stretch their growing muscles, learn, and develop through play. We only use high quality materials so your playground is durable and may be used for years to come.

# . IN THIS. Section

 Steel
 50

 Ramp
 56

 Active
 58

 Recycled
 59





|           | -        |                |           |    |              |   |          |
|-----------|----------|----------------|-----------|----|--------------|---|----------|
|           | Capacity | Structure Size |           | _  | Timber Count |   | MSRP     |
| PS3-31621 |          |                | 50' x 30' |    | 35           |   |          |
|           |          |                | 00 X 00   | -  |              |   | +,       |
| PS5-31621 | 35-40    | 43′ x 19′      | 55′ x 31′ | 5′ | 38           | ✓ | \$37,608 |



SCAN HERE! for overhead view



## PS3-31897 / PS5-31897

|           |       | tructure Size |           |    | Timber Count |              | MSRP     |
|-----------|-------|---------------|-----------|----|--------------|--------------|----------|
|           | 50-55 |               | 39' x 38' | 8′ |              | ,            | \$39,499 |
| PS5-31897 | 60-65 | 30' x 29'     | 42' x 41' | 8′ | 34           | $\checkmark$ | \$44,748 |



Reverse

| Structure | Capacity | Structure Size |           |    | Timber Count | ADA          | MSRP     |
|-----------|----------|----------------|-----------|----|--------------|--------------|----------|
| PS3-31616 | 35-40    | 30′ x 25′      | 42′ x 37′ | 7′ | 36           |              | \$27,994 |
| PS5-31616 | 45-50    | 33' x 27'      | 45' x 39' | 7′ | 38           | $\checkmark$ | \$32,003 |



# PS3-31599 / PS5-31599

| Structure | Capacity | Structure Size | Use Zone  | Fall Height | Timber Count | ADA          | MSRP     |
|-----------|----------|----------------|-----------|-------------|--------------|--------------|----------|
| PS3-31599 | 30-35    | 33' x 28'      | 45′ x 40′ | 7′          | 38           | ✓            | \$23,199 |
| PS5-31599 | 40-45    | 36' x 29'      | 48' x 41' | 7′          | 40           | $\checkmark$ | \$27,190 |

SCAN HERE! to see options







**Structure Size** Fall Height Timber Count ADA Use Zone \$16,920 PS3-31710 20-25 29' x 18' 41' x 30' PS5-31710 30-35 30' x 21' 42' x 33'



to see options



PS3-31722 / PS5-31722

| Structure |       | Structure Size |           |    | Timber Count |              | MSRP     |
|-----------|-------|----------------|-----------|----|--------------|--------------|----------|
| PS3-31722 |       |                | 27′ x 35′ | 5′ |              | ,            | \$16,070 |
| PS5-31722 | 30-35 | 17' x 25'      | 29' x 37' | 7′ | 28           | $\checkmark$ | \$18,483 |



PS3-31563 / PS5-31563

**Structure Size** Structure Use Zone Fall Height Timber Count ADA PS3-31563 40' x 38' 25-30 28' x 26' PS5-31563 35-40 31' x 28' 43' x 40' \$29,475



SCAN HERE!





### PS3-31753 / PS5-31753

**Structure Size** Use Zone Fall Height Timber Count ADA Structure Capacity PS3-31753 20-25 23' x 19' 35 x 31' \$16,763 PS5-31753 30-35 26' x 21' 38' x 33' \$20,239







## PS3-31799 / PS5-31799

|           |       | Structure Size |           | 3  |    |              |          | _ |  |  |  |
|-----------|-------|----------------|-----------|----|----|--------------|----------|---|--|--|--|
|           | 30-35 |                | 40′ x 32′ |    |    |              | \$28,005 | • |  |  |  |
| PS5-31799 | 40-45 | 30' x 22'      | 42' x 34' | 6′ | 32 | $\checkmark$ | \$32,472 |   |  |  |  |



# PS3-31596 / PS5-31596

| Structure | Capacity | Structure Size |           | _  | Timber Count |              | MSRP     |
|-----------|----------|----------------|-----------|----|--------------|--------------|----------|
|           | 30-35    |                | 45′ x 31′ | 7′ | 32           | ✓            | \$26,765 |
| PS5-31596 | 35-40    | 38' x 21'      | 50′ x 33′ | 7′ | 36           | $\checkmark$ | \$30,730 |



## PS3-31639 / PS5-31639

| Structure |       | Structure Size |           |    | Timber Count |              | MSRP     |
|-----------|-------|----------------|-----------|----|--------------|--------------|----------|
| PS3-31639 |       |                | 35′ x 25′ |    |              |              | \$12,252 |
| PS5-31639 | 25-30 | 26' x 14'      | 38' x 26' | 7′ | 28           | $\checkmark$ | \$15,065 |



## PS3-31761 / PS5-31761

| Structure | Capacity | Structure Size | Use Zone  | _  |    |              | MSRP     |
|-----------|----------|----------------|-----------|----|----|--------------|----------|
| PS3-31761 | 50-55    | 32' x 30'      | 44' x 42' | 6′ | 38 | ✓            | \$29,293 |
| PS5-31761 | 55-60    | 33' x 31'      | 45' x 43' | 6′ | 38 | $\checkmark$ | \$34,079 |









### PS5-31904



SCAN HERE! to see options











Braille Panel

Bubble Climber

Arch Bridge

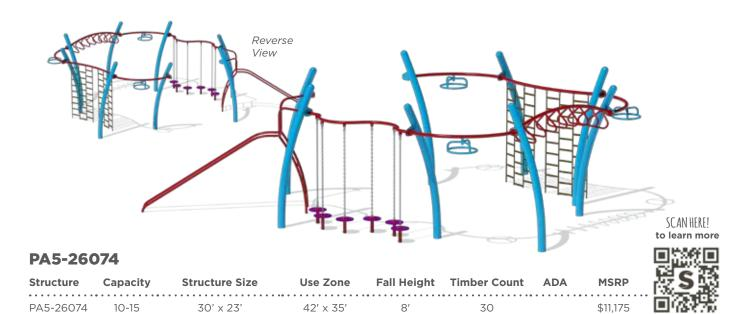
Window with Seat Panel

PS5-31914

| Structure               | Capacity                | Structure Size | Use Zone  | Fall Height | Timber Count | ADA          | MSRP     |
|-------------------------|-------------------------|----------------|-----------|-------------|--------------|--------------|----------|
| • • • • • • • • • • • • | • • • • • • • • • • • • |                |           |             |              |              |          |
| PS5-31914               | 70-72                   | 43' x 32'      | 55′ x 44′ | 6′          | 46           | $\checkmark$ | \$63,961 |

SCAN HERE!



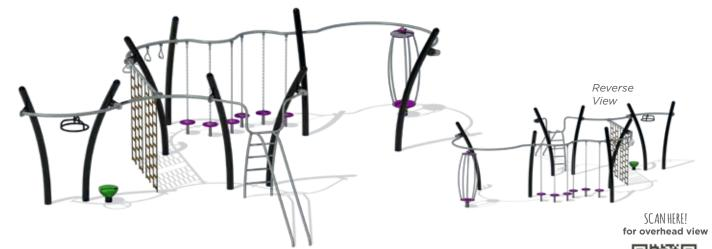




PS3-30113 / PS5-30113

| Structure | Capacity | Structure Size | Use Zone  | Fall Height               | <b>Timber Count</b>             | ADA | MSRP     |
|-----------|----------|----------------|-----------|---------------------------|---------------------------------|-----|----------|
|           |          |                |           | • • • • • • • • • • • • • | • • • • • • • • • • • • • • • • |     |          |
| PS3-30113 | 15-20    | 46' x 20'      | 58' x 32' | 7′                        | 40                              |     | \$16,998 |
| PS5-30113 | 15-20    | 48' x 21'      | 60′ x 33′ | 7′                        | 40                              |     | \$16,874 |



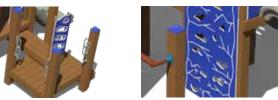


PA5-29279

| Structure               |                         | Structure Size |   |                           | Timber Count |               |          | - |
|-------------------------|-------------------------|----------------|---|---------------------------|--------------|---------------|----------|---|
| • • • • • • • • • • • • | • • • • • • • • • • • • |                | • | • • • • • • • • • • • • • |              | • • • • • • • |          |   |
| PA5-29279               | 10-15                   | 29' x 27'      | 41' x 39'                               | 7′                        | 32           |               | \$10,634 | Ŀ |







ADA Transfer Station

Rock Wall Climber



Crawl Tunnel

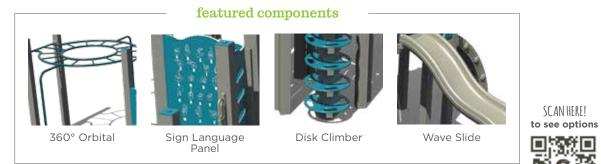
SCAN HERE! for larger images

#### R3-10011

| Structure               | Capacity            | <b>Structure Size</b> | Use Zone              | Fall Height               | <b>Timber Count</b> | Recycled Lumber    | ADA          | MSRP              |
|-------------------------|---------------------|-----------------------|-----------------------|---------------------------|---------------------|--------------------|--------------|-------------------|
| • • • • • • • • • • • • | • • • • • • • • • • |                       | • • • • • • • • • • • | • • • • • • • • • • • • • |                     |                    |              | • • • • • • • • • |
| R3-10011                | 35-40               | 27' x 25'             | 39' x 37'             | 7'                        | 31                  | Approx. 2,840 lbs. | $\checkmark$ | \$22,044          |







#### R3-10052

| Structure             | Capacity | Structure Size | Use Zone  | Fall Height               | Timber Count | Recycled Lumber    | ADA          | MSRP     |
|-----------------------|----------|----------------|-----------|---------------------------|--------------|--------------------|--------------|----------|
| • • • • • • • • • • • |          |                |           | • • • • • • • • • • • • • |              |                    |              |          |
| R3-10052              | 25-30    | 33' x 18'      | 45' x 30' | 7′                        | 32           | Approx. 2,654 lbs. | $\checkmark$ | \$19,835 |



| Structure             | Capacity | Structure Size | Use Zone  | Fall Height | Timber Count | Recycled Lumber  | ADA           | MSRP              |
|-----------------------|----------|----------------|-----------|-------------|--------------|------------------|---------------|-------------------|
| • • • • • • • • • • • |          |                |           |             |              |                  | • • • • • • • | • • • • • • • • • |
| P3-20103              | 30-35    | 26' × 21'      | 38' v 33' | 7'          | 30           | Annroy 3 780 lbs | 1             | \$20.009          |



 Structure
 Capacity
 Structure Size
 Use Zone
 Fall Height
 Timber Count
 Recycled Lumber
 ADA
 MSRP

 R3-20128
 45-50
 33′ x 22′
 45′ x 34′
 7′
 36
 Approx. 4,170 lbs.
 ✓
 \$21,670





PS3-31464 / PS5-31464

|           |       | Structure Size |           | _  | Timber Count | ADA          |          | 삀 |  |  |  |  |
|-----------|-------|----------------|-----------|----|--------------|--------------|----------|---|--|--|--|--|
| PS3-31464 | 30-35 | 23' x 23'      | 35′ x 35′ | 6′ | 30           | ✓            | \$17,727 | 隔 |  |  |  |  |
| PS5-31464 | 30-35 | 26' x 21'      | 38' x 33' | 6′ | 32           | $\checkmark$ | \$21,129 |   |  |  |  |  |



## PS3-31506 / PS5-31506

| Structure | Capacity | Structure Size | Use Zone  | •  | Timber Count |              | MSRP     |
|-----------|----------|----------------|-----------|----|--------------|--------------|----------|
| PS3-31506 |          | 10' x 30'      | 22′ x 42′ | 4′ | 29           | ✓            | \$14,917 |
| PS5-31506 | 30-35    | 32' x 20'      | 44' x 22' | 4′ | 30           | $\checkmark$ | \$17,121 |



## PS3-31723 / PS5-31723

|           |       | Structure Size |           | _  | Timber Count |              | MSRP     |
|-----------|-------|----------------|-----------|----|--------------|--------------|----------|
| PS3-31723 |       | 25′ x 11′      | 37' x 23' | 6′ | 26           |              | \$13,460 |
| PS5-31723 | 35-40 | 28' x 12'      | 40' x 24' | 6′ | 27           | $\checkmark$ | \$16,253 |



## PS3-31664 / PS5-31664

| Structure | Capacity | Structure Size |           | _  | Timber Count |              | MSRP     |
|-----------|----------|----------------|-----------|----|--------------|--------------|----------|
| PS3-31664 | 30-35    | 31′ x 13′      | 43′ x 25′ | 5′ | 28           | ✓            | \$22,764 |
| PS5-31664 | 45-50    | 31' x 15'      | 43' x 27' | 5′ | 29           | $\checkmark$ | \$25,626 |









#### featured components





Chain Link Climber

Concentration Climber and Store Front Panel

SCAN HERE! to see options

## PS3-31426 / PS5-31426

|           | -     |                |           |    |              |              |          |
|-----------|-------|----------------|-----------|----|--------------|--------------|----------|
|           |       | Structure Size |           | _  | Timber Count |              | MSRP     |
| PS3-31426 |       | 28' x 27'      | 40′ x 39′ | 6′ |              |              | \$32,549 |
| PS5-31426 | 55-60 | 33' x 21'      | 45' x 43' | 6′ | 38           | $\checkmark$ | \$39,642 |



#### PS3-30796-1 / PS5-30796-1

|             |       | Structure Size |           | _  | Timber Count |              | MSRP     |  |  |
|-------------|-------|----------------|-----------|----|--------------|--------------|----------|--|--|
| PS3-30796-1 |       | 19' x 15'      | 31′ x 27′ |    |              |              | \$11,786 |  |  |
| PS5-30796-1 | 25-30 | 20' x 17'      | 32' x 29' | 6′ | 25           | $\checkmark$ | \$13,573 |  |  |



## PS3-31414 / PS5-31414

| Structure | Capacity | Structure Size | Use Zone  | Fall Height | Timber Count | ADA          | MSRP     |
|-----------|----------|----------------|-----------|-------------|--------------|--------------|----------|
| PS3-31414 | 30-35    | 21' x 20'      | 33′ x 32′ | 5′          | 30           | ✓            | \$17,015 |
| PS5-31414 | 30-35    | 25' x 21'      | 37' x 33' | 5′          | 32           | $\checkmark$ | \$19,935 |

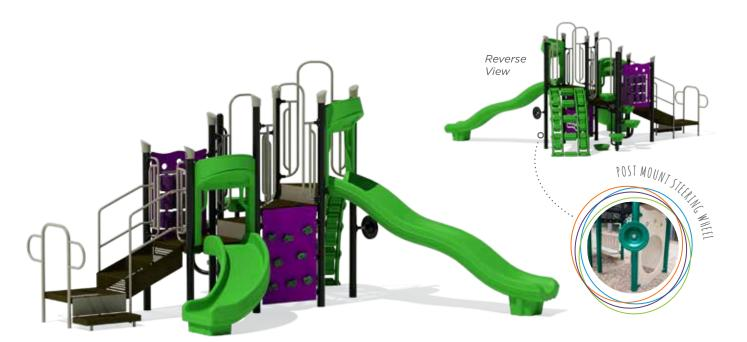




#### PS3-31905 / PS5-31905

|           |       | Structure Size |           | _  | Timber Count |              |          |  |  |
|-----------|-------|----------------|-----------|----|--------------|--------------|----------|--|--|
| PS3-31905 |       | 18' x 18'      | 30′ x 30′ |    | 26           |              |          |  |  |
| PS5-31905 | 30-35 | 21' x 19'      | 33' x 31' | 5′ | 26           | $\checkmark$ | \$19,329 |  |  |





# PS3-31328 / PS5-31328

| Structure | Capacity | Structure Size | Use Zone  | •  | Timber Count |              |          |
|-----------|----------|----------------|-----------|----|--------------|--------------|----------|
|           |          | 18' x 14'      | 30′ x 26′ | 5′ |              |              | \$11,773 |
| PS5-31328 | 30-35    | 21' x 15'      | 33' x 27' | 5′ | 26           | $\checkmark$ | \$14,019 |







## PS3-31908 / PS5-31908

| Structure | Capacity | Structure Size |           | _  | Timber Count |              | MSRP     |
|-----------|----------|----------------|-----------|----|--------------|--------------|----------|
|           | 35-40    | 23' x 18'      | 35′ x 30′ | 4′ | 26           | ✓            | \$17,763 |
| PS5-31908 | 40-50    | 27' x 19'      | 39' x 31' | 4′ | 28           | $\checkmark$ | \$21,186 |







## PS3-31861 / PS5-31861

|           | Capacity | Structure Size |           |    |    |              | MSRP     |
|-----------|----------|----------------|-----------|----|----|--------------|----------|
| PS3-31861 | 35-40    | 24′ x 19′      | 36′ x 31′ | 5′ | 30 | ✓            | \$21,717 |
| PS5-31861 | 45-50    | 26' x 22'      | 38' x 34' | 5′ | 31 | $\checkmark$ | \$24,721 |





# PS3-31292 / PS5-31292

Fall Height Timber Count ADA **Structure Size** Use Zone PS3-31292 30-35 24' x 18' 36' x 30' \$15,027 PS5-31292 35-40 27' x 19' 39' x 31' \$19,486





# PS3-31903 / PS5-31903

| Structure | Capacity | Structure Size |           | _  | Timber Count |              | MSRP     |
|-----------|----------|----------------|-----------|----|--------------|--------------|----------|
| PS3-31903 | 55-60    | 37' x 26'      | 49′ x 38′ | 6′ | 37           | ✓            | \$35,932 |
| PS5-31903 | 55-60    | 39' x 31'      | 51' x 43' | 6′ | 40           | $\checkmark$ | \$41,618 |









## PS5-31920

Ball Turn

| Structure               | Capacity | Structure Size | Use Zone  | Fall Height | Timber Count                  | ADA          | MSRP                  |
|-------------------------|----------|----------------|-----------|-------------|-------------------------------|--------------|-----------------------|
| • • • • • • • • • • • • |          |                |           |             | • • • • • • • • • • • • • • • |              | • • • • • • • • • • • |
| PS5-31920               | 110-115  | 48′ x 37′      | 60' x 49' | 7′          | 46                            | $\checkmark$ | \$68,110              |

Bongo Drums

Bubble Climber

SCAN HERE!



Square Shade







SCAN HERE! for overhead view

## PS5-31916







Chain Link Climber



Captain's Wheel



Cannon Panel

SCAN HERE!



## R3-10252

| Structure             | Capacity | Structure Size | Use Zone              | Fall Height               | Timber Count | Recycled Lumber    | ADA           | MSRP              |
|-----------------------|----------|----------------|-----------------------|---------------------------|--------------|--------------------|---------------|-------------------|
| • • • • • • • • • • • |          |                | • • • • • • • • • • • | • • • • • • • • • • • • • |              |                    | • • • • • • • | • • • • • • • • • |
| R3-10252              | 35-40    | 21' x 19'      | 43' x 31'             | 6′                        | 32           | Approx. 4,900 lbs. | $\checkmark$  | \$27,670          |



25



.....

29' x 28'

| R3-2010             | )1                    |   |                           |                             |                                 |   | _             | , make, 180         |
|---------------------|-----------------------|---|---------------------------|-----------------------------|---------------------------------|---|---------------|---------------------|
| Structure           | Capacity              | Structure Size                          | Use Zone                  | Fall Height                 | <b>Timber Count</b>             | Recycled Lumber                         | ADA           | MSRP                |
| • • • • • • • • • • | • • • • • • • • • • • | • | • • • • • • • • • • • • • | • • • • • • • • • • • • • • | • • • • • • • • • • • • • • • • | • | • • • • • • • | • • • • • • • • • • |
| R3-20101            | 10-15                 | 7' x 17'                                | 19' x 29'                 | 4'                          | 21                              | Approx. 2,960 lbs.                      | $\checkmark$  | \$6,141             |



R3-10013

R3-10074 25-30

24' x 16'

36' x 28'

| Structure               | Capacity | Structure Size | Use Zone  | Fall Height               | <b>Timber Count</b>             | Recycled Lumber  | ADA | MSRP                |
|-------------------------|----------|----------------|-----------|---------------------------|---------------------------------|------------------|-----|---------------------|
| • • • • • • • • • • • • |          |                |           | • • • • • • • • • • • • • | • • • • • • • • • • • • • • • • |                  |     | • • • • • • • • • • |
| R3-10013                | 25-30    | 22' x 19'      | 34' x 31' | 6'                        | 26                              | Approx 3 552 lbs | /   | \$20.395            |



74 Playgrounds | 800.327.8774 | Visit us online for exclusive resources!

17' x 16'

R3-10044 25-30



# PS3-31385 / PS5-31385

|           | . ,   | 0.000          |           |    |              |              |          |
|-----------|-------|----------------|-----------|----|--------------|--------------|----------|
| Structure |       | Structure Size |           |    | Timber Count |              | MSRP     |
|           | 50-55 |                | 33′ x 25′ |    | 24           |              |          |
| PS5-31385 | 60-70 | 25' x 15'      | 37' × 27' | 4′ | 23           | $\checkmark$ | \$19,597 |



# PS3-31666 / PS5-31666

| Structure | Capacity | Structure Size | Use Zone  | _  | Timber Count | ADA          | MSRP     |
|-----------|----------|----------------|-----------|----|--------------|--------------|----------|
| PS3-31666 | 20-25    | 20' x 12'      | 32′ x 24′ | 3′ | 23           | ✓            | \$13,063 |
| PS5-31666 | 25-30    | 21' x 13'      | 33' x 25' | 3' | 24           | $\checkmark$ | \$15,727 |



# PS3-31395 / PS5-31395

|           | Capacity | Structure Size |           | 3  | Timber Count |              | MSRP     |
|-----------|----------|----------------|-----------|----|--------------|--------------|----------|
| PS3-31395 |          | 22' x 20'      | 34′ x 32′ | 4′ |              |              | \$16,690 |
| PS5-31395 | 25-30    | 25' x 20'      | 37' x 32' | 4′ | 31           | $\checkmark$ | \$19,035 |



# PS3-31288 / PS5-31288

| Structure | Capacity | Structure Size | Use Zone  | _  | Timber Count |              | MSRP     |
|-----------|----------|----------------|-----------|----|--------------|--------------|----------|
| PS3-31288 | 20-25    | 20′ x 16′      | 32′ x 28′ | 4′ | 24           | ✓            | \$12,920 |
| PS5-31288 | 30-35    | 18' x 23'      | 30' x 35' | 4′ | 26           | $\checkmark$ | \$15,134 |





# PS3-31890 / PS5-31890

**Structure Size Use Zone** Fall Height Timber Count ADA PS3-31890 20-25 20' x 19' 32' x 31' PS5-31890 20-25 21' x 19' 33' x 31' \$10,537



# PS3-31550 / PS5-31550

|           | -        |                |           |    |              |              |          |
|-----------|----------|----------------|-----------|----|--------------|--------------|----------|
| Structure | Capacity | Structure Size | Use Zone  | _  | Timber Count |              | MSRP     |
| PS3-31550 |          | 18' x 15'      | 30' x 27' | 4′ | 23           | ✓            | \$9,721  |
| PS5-31550 | 20-25    | 20' x 16'      | 32' x 28' | 4′ | 24           | $\checkmark$ | \$11,568 |







# PS3-31889 / PS5-31889

| Structure | Capacity | Structure Size | Use Zone  | Fall Height | Timber Count | ADA          | MSRP     |
|-----------|----------|----------------|-----------|-------------|--------------|--------------|----------|
| PS3-31889 | 15-20    | 15′ x 13′      | 27′ x 25′ | 3′          | 22           | ✓            | \$14,345 |
| PS5-31889 | 20-25    | 16' x 14'      | 28' x 26' | 3'          | 22           | $\checkmark$ | \$15,999 |







# PS3-31830

| Structure             | Capacity | Structure Size | Use Zone                | Fall Height | Timber Count | ADA          | MSRP                    |
|-----------------------|----------|----------------|-------------------------|-------------|--------------|--------------|-------------------------|
| • • • • • • • • • • • |          |                | • • • • • • • • • • • • |             |              | • • • • • •  | • • • • • • • • • • • • |
| PS3-31830             | 20-25    | 22' x 22'      | 34' x 34'               | 5′          | 28           | $\checkmark$ | \$9,882                 |

SCAN HERE!

















Tic-Tac-Toe Panel

# R3-10020

| Structure             | Capacity | Structure Size | Use Zone  | Fall Height | Timber Count | Recycled Lumber    | ADA          | MSRP              |  |
|-----------------------|----------|----------------|-----------|-------------|--------------|--------------------|--------------|-------------------|--|
| • • • • • • • • • • • |          |                |           |             |              |                    |              | • • • • • • • • • |  |
| R3-10020              | 40-45    | 26' x 23'      | 38' x 35' | 6′          | 31           | Approx. 4,110 lbs. | $\checkmark$ | \$25,731          |  |



| Structure           | Capacity            | Structure Size | Use Zone  | Fall Height               | <b>Timber Count</b> | Recycled Lumber | ADA | MSRP            |
|---------------------|---------------------|----------------|-----------|---------------------------|---------------------|-----------------|-----|-----------------|
| • • • • • • • • • • | • • • • • • • • • • |                |           | • • • • • • • • • • • • • |                     |                 |     | • • • • • • • • |
| D7-10060            | 70-75               | 221 × 211      | 711 ~ 771 | <b>5</b> ′                | 26                  | Approx 1002 lbs | ./  | ¢17 675         |



# R3-10071

| Structure             | Capacity | Structure Size | Use Zone  | Fall Height               | Timber Count | Recycled Lumber    | ADA          | MSRP     |
|-----------------------|----------|----------------|-----------|---------------------------|--------------|--------------------|--------------|----------|
| • • • • • • • • • • • |          |                |           | • • • • • • • • • • • • • |              |                    |              |          |
| R3-10071              | 25-30    | 22' x 14'      | 34' x 26' | 4'                        | 25           | Approx. 2,096 lbs. | $\checkmark$ | \$12,671 |







Rock Wall Climber

Bubble Panel







SCAN HERE!

Cafe and Market Panel

**Education Climber** 

R3-10038

| Structure               | Capacity | Structure Size | Use Zone  | Fall Height                 | Timber Count | Recycled Lumber    | ADA          | MSRP     |
|-------------------------|----------|----------------|-----------|-----------------------------|--------------|--------------------|--------------|----------|
| • • • • • • • • • • • • |          |                |           | • • • • • • • • • • • • • • |              |                    |              |          |
| R3-10038                | 35-40    | 27' x 20'      | 39' x 32' | 5′                          | 30           | Approx. 2,662 lbs. | $\checkmark$ | \$17,251 |







SCAN HERE! for overhead view

# K-05XX

|        |       | Structure Size |           | 3  | Timber Count | MSRP    |
|--------|-------|----------------|-----------|----|--------------|---------|
| K-05XX | 20-25 | 17' x 17'      | 29' x 29' | 4′ | 22           | \$6,784 |



**K-03XX** 

| Structure                     | Capacity                  | Structure Size                          | Use Zone  | Fall Height               | Timber Count | MSRP              |
|-------------------------------|---------------------------|---|-----------|---------------------------|--------------|-------------------|
| • • • • • • • • • • • • • • • | • • • • • • • • • • • • • | • |           | • • • • • • • • • • • • • |              | • • • • • • • • • |
| K-03XX                        | 10-15                     | 14' × 5'                                | 26' x 17' | 3′                        | 18           | \$3,035           |



SCAN HERE!





SCAN HERE!

**K-02XX** 

| Structure | Capacity                  | Structure Size                          | Use Zone  | Fall Height               | Timber Count | MSRP    | ÷ |
|-----------|---------------------------|---|-----------|---------------------------|--------------|---------|---|
|           | • • • • • • • • • • • • • | • |           | • • • • • • • • • • • • • |              |         |   |
| <-02XX    | 5-10                      | 11' × 4'                                | 23' x 16' | 3'                        | 18           | \$2,339 | ſ |



# **DEVELOP. LEARN. GROW.**

Check out our play structures for children ages 6-23 months. They are perfect for pre-toddlers because they help younger children grow, learn, and develop through play. All of our structures are created from high quality materials for long-lasting durability. These structures are available in 3.5 and 5 inch posts to accommodate larger capacities.

# . IN THIS. Section

 Steel
 88

 ALL NEW! Tot-Trek
 91

 Recycled
 92

 Infant Play Centers
 93

 Panels
 94

 Decks & Independent
 95





# PS3-28280 / PS5-28280

| Structure | Structure Size | Use Zone  | Fall Height | Timber Count | ADA          | MSRP    |
|-----------|----------------|-----------|-------------|--------------|--------------|---------|
| PS3-28280 | 21' x 13'      | 33' x 25' | N/A         | 24           | ✓            | \$7,480 |
| PS5-28280 | 25' x 15'      | 37' x 27' | N/A         | 23           | $\checkmark$ | \$9,449 |





# PS3-29164 / PS5-29164

| Structure                       | Structure Size | Use Zone  | Fall Height | <b>Timber Count</b> | ADA          | MSRP     |
|---------------------------------|----------------|-----------|-------------|---------------------|--------------|----------|
| • • • • • • • • • • • • • • • • |                |           |             |                     |              |          |
| PS3-29164                       | 21' x 13'      | 33' x 25' | 4′          | 24                  | $\checkmark$ | \$11,640 |









# PS3-31887 / PS5-31887

|           | ,              |           |             |              |              |          |
|-----------|----------------|-----------|-------------|--------------|--------------|----------|
| Structure | Structure Size | Use Zone  | Fall Height | Timber Count | ADA          | MSRP     |
| PS3-31887 | 21′ x 13′      | 33' x 25' | N/A         | 24           | ✓            | \$8,979  |
| PS5-31887 | 25' x 15'      | 37' x 27' | N/A         | 23           | $\checkmark$ | \$10,380 |









# PS3-31618 / PS5-31618

| Structure | Structure Size | Use Zone  | Fall Height | Timber Count | ADA          | MSRP    |
|-----------|----------------|-----------|-------------|--------------|--------------|---------|
|           |                |           | 3           |              |              |         |
| PS3-31618 | 20' x 16'      | 32' x 28' | N/A         | 24           | $\checkmark$ | \$4,213 |
| PS5-31618 | 18' x 23'      | 30' x 35' | N/A         | 26           | $\checkmark$ | \$4,528 |

SCAN HERE! for larger images







Reverse View

# PS3-31850 / PS5-31850

**Structure Size** Structure **Use Zone** Fall Height **Timber Count** ADA PS3-31850 N/A 23 18' x 9' 30' x 21' 23 PS5-31850 25' x 15' 37' x 27' \$11,205



SCAN HERE!





# PS3-31512 / PS5-31512

| Structure | Structure Size | Use Zone | _   | Timber Count | ADA          | MSRP    |
|-----------|----------------|----------|-----|--------------|--------------|---------|
| PS3-31512 | 6′ x 3′        | 6′ x 3′  | N/A | 24           | ✓            | \$4,354 |
| PS5-31512 | 8' x 4'        | 8' x 4'  | N/A | 23           | $\checkmark$ | \$5.305 |

SCAN HERE! to see options



# . MODULAR. **Tot-Trek**







- Durable and UV-stabilized HDPE plastic components
- Design with your budget and space in mind
- Ability to add on play components later as budget allows
- Available in Circus and Forest color schemes





#### Base with Starter Module \$3,581

Includes: 18" Deck, 4 Identical Wall Panels, Stairs, Slide, Bubble Window, Texture Panel, and Climber Item #: TFR0520XX

#### **Base and Starter Modules with Add-ons** \$6,569

Includes: Starter Module, 2 Base Modules, Bridge, Climber, Stairs Item #: TFR0533XX



#### Base and Starter Modules with More Add-ons \$10,996

Includes: Starter Module, 3 Base Modules, Bridge, Climber, Stairs, Tube, Activity Panels Item #: TFR0518XX

|          | modular add-ons |       | 1 |
|----------|-----------------|-------|---|
| Stairs   | Tubes           | Theme |   |
| Climbers | Slides          |       |   |

Activities

Bridges

#### activities

• Full panels include a deck and ground level activity

 Partial panels attach to face using existing mounting points



SCAN HERE! to learn more



## R3-ARK

| Structure | Structure Size | Use Zone                        | Fall Height | <b>Timber Count</b> | Recycled Lumber | ADA      | MSRP    |
|-----------|----------------|---------------------------------|-------------|---------------------|-----------------|----------|---------|
|           |                | • • • • • • • • • • • • • • • • |             |                     |                 |          |         |
| R3-ARK    | 12' x 7'       | 24' x 20'                       | Ν/Δ         | 19                  | Annrox 1180 lhs | <b>√</b> | \$9.449 |



R3-20180

| Structure             | Capacity            | Structure Size | Use Zone  | Fall Height | Timber Count | Recycled Lumber    | ADA          | MSRP     |
|-----------------------|---------------------|----------------|-----------|-------------|--------------|--------------------|--------------|----------|
| • • • • • • • • • • • | • • • • • • • • • • |                |           |             |              |                    |              |          |
| R3-20180              | 21                  | 18' x 4'       | 30' x 16' | 3'          | 20           | Approx. 1,298 lbs. | $\checkmark$ | \$10,998 |

# **Infant Play Centers**

Infants need safe places to crawl without the worry of being interrupted by older children. For this reason, SRP has created infant gazebos, activity centers, and exploratoriums. Models can be outfitted with our unique slide-in gate to provide caregivers the option of keeping infants inside or allowing them to venture out.

# **Activity Centers**







**48102** \$10,580

Activities panels: Bubble, Shape Spinner, Mirror, and Sound Cylinder Size: 8' x 8'

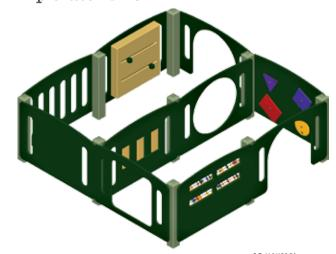
**\$\$99** \$11,543

Activity panels: Bubble, Bead, Shape Spinner, Mirror, and Sound Cylinder Size: 8' x 8'

#### **\$\$02** \$11,704

Activity panels: Sound Cylinder, Bell Striker, and Bead Size: 7'6" x 7'6" Use Zone: 20' 23/4" x 20' 2"

# **Exploratoriums**



**Small Infant Exploratorium** \$7,882

Grid size: 2 x 2 Size: 7' x 7' Activity Panels: 5 Item #: 13301





**Medium Infant Exploratorium** \$10,597

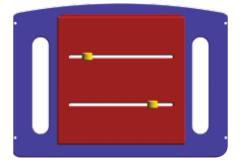
Grid size: 2 x 3 Size: 7' x 10½' Activity Panels: 6 Item #: 13302

SCAN HERE! to see options



# **Infant Panels**

At such a young age, even the smallest play events can strengthen hand-eye coordination and motor skills. SRP's infant panels do just that, whether it's working through a maze, making noise by spinning a cylinder, or feeling different textures.



**Bell Striker** 

Bells chime when the knobs are moved.



**Circle Entry** 

Perfect entry and exit point for infant play structures.



**Gas Pump** 

Ignite their imagination with this dramatic play element.



Chime

Play a melody with the mallet on this panel.



Peek-a-Boo

Rotate the spinning blocks to hide or reveal a playmate.



Finger Maze

In-set line can be traced with the finger to complete the maze.



**Textures** 

Add to the overall play experience with tactile play.



Mirror

Teach children self awareness.



**Sound Cylinder** 

Give the Sound Cylinder a spin to make some sounds.



## **Infant Decks**



**Mushroom Tunnel** \$4,131

Allowing toddlers to climb or crawl under, the Mushroom Tunnel is a great addition to any play environment.

Use Zone: 60" x 27" x 40"

Item #: 49212



**Toddler Step Deck** \$3,411

Satisfy their need to climb with this toddler step deck! The deck is big enough for more than one child to enjoy. Use Zone: 215" x 72" x 56" Item #: 49211



**Step Activity Center** \$4,366


Toddlers can step onto a deck of fun with this activity center with a Sound Cylinder, Bead, and Mirror Panels.
Use Zone: 69" x 34" x 37"
Item #: 49216

# **Infant Independent Events**



**Sunshine Mountain** \$1,021

Available in any plastic color; see p. 164 Item #: 00186



#### **Stack Blocks**

**Starter** \$779 Includes 12 single, 3 double, and 3 corner blocks Item #: 00028100 Mega \$2,333 Includes 36 single, 9 double, and 9 corner blocks Item #: 00028200

# Components

# **MODULAR PLAY ELEMENTS**

Components set the foundation for a great playground. We have plenty of modular play elements that you can add to any play structure to inspire fun, adventure, and a lifetime of memories.

# Section Section



# Slides

The variety of slides we offer gives children of all ages appropriate sliding options. All of our molded slides are made with double wall construction for strength. They can be used on structures at the deck heights shown. Color options on p. 164 unless otherwise noted below.



Chute

Deck height options: 36" - 96"



**Chute Curve** 

Deck height options: 60" - 96" Options: Left or right curve option



**Alpine Thunder** 

Deck height options: 72" Color options: Red, Tan, Yellow, Blue, Green



**Double Wide** 

Deck height options: 36"



**Double Wall** 

Deck height options: 24" - 60"



Wave

Deck height options: 48" - 72"



**Double Wave Chute** 

Deck height options: 84"



**Wave Chute** 

Deck height options: 60" - 96"



**Wave Chute Curve** 

Deck height options: 84" - 96" Options: Left or right curve option



**Triple Rail** 

Deck height options: 36" - 60"



90° Curve

Deck height options: 36", 48" Options: Left or right curve option



360° Spiral

Deck height options: 72"



# **Tube Slides**



360° Spiral

Deck height options: 72" - 96" Options: Window optional (not standard)



Turn

Deck height options: 24" - 96" Options: Left or right option



Item number: RMP-0017XX



**Zig-Zag** 

Deck height options: 48" - 96" Options: Left or right option



Straight

Deck height options: 24" - 96"



# **Triple Chute Slides**

Select a configuration below, or create your own tri-split chute slide.



# **Tunnels**

It's no secret that children love to crawl through tubes and make believe they are tunneling their way to a world of fantastic fun and adventure, so be sure to include one of our tunnels in your playground!



**30° Curved Crawl** 



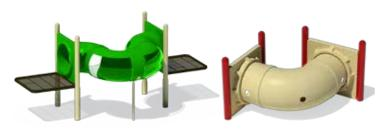
45° Curved Crawl



60° Curved Crawl



90° Curved Crawl



180° Crawl with Window

**Quarter Circle Crawl** 



**Zig-Zag Crawl** 

Left or right. Offsets two decks of same height by 24".



**Straight Crawl** 

Connects two decks at same height. Length is shown in your custom playground planviews.



**Bubble Tunnel 1** 

Connects two decks at 24". Not ADA compliant.



Connects two decks at same height.



**Inclined Crawl** 

Connects two decks at 6", 12", or 24" height increments.



**Wavy Crawl** 

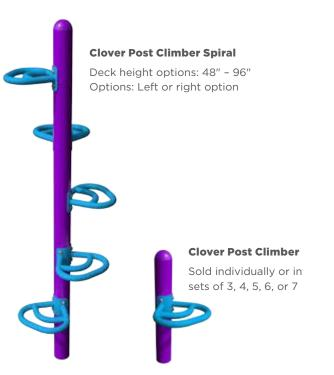
Connects two decks of same height.



# Climbers

Keep children engaged longer by adding various climbers to your play structure. Our unique climbers go above and beyond to engage various targeted muscle groups. Gates are included with all climbers.







**Alpine** 



**Bubble Wall** 

Deck height options: 24" - 48"



Tire Deck height options: 24", 36", 60"




**4X Pentagon** 

Deck height options: 60"

**Bubble Tunnel Climber** 24" rise from the ground.

Not ADA compliant.



Deck height options: 48"



**Chain Link** 

Deck height options: 48" and 60"



Bedrock

Deck height options: 36" - 48"



**Lily Pad** 

Deck height options: 24" - 36" Quantity options: 1, set of 3



Deck height options: 48" and 60"

**102 Playgrounds | 800.327.8774 |** Visit us online for exclusive resources! srpplayground.com 103



**Sliding Pole** 

Snake

48" and 60"

Deck height options:

Deck height options: 24" - 72"



Deck height options: 24" - 96"



**Deep Rung Arch** 

Deck height options: 36" - 72"



Quick

36" - 96"

Deck height options:

Deck height options: 36" - 48"



**Zipper** 

Deck height options: 36" - 96"



Deck height options: 24" - 96"







Ring

Deck height options: 36"



**Bubble** 

Deck height options: 48", 72", and 96"



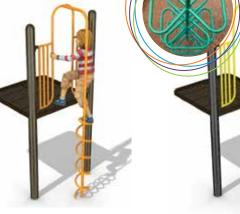
Tree

Deck height options: 24" - 96"



Coil

Deck height options: 48" and 72" 36" - 96"



Clover

Deck height options: 24" - 96"



Spiral


Deck height options: 24" - 96"



Deck height options: 36" and 60"



Deck height options: 12" - 60" with 24" transition



**Rock Wall** 

Deck height options: 24" - 96"



Concentration

Deck height options: 24" - 96"



**Cargo Net** 

Deck height options: 60"

# Overhead Events

Choose from a wide variety of overhead elements, which can be installed as freestanding structures or designed into complex superstructures.

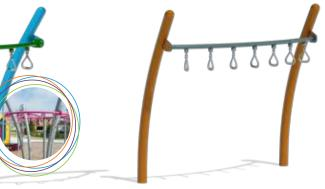




**Inverted Arched Trapeze** 







**Arched Trapeze** 





**Curved Tri-Rung** 

**Arched Tri-Rung** 

**Curved Corner with Trapeze Rings** 

**Curved Trapeze** 

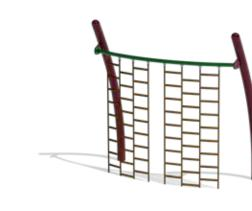
**Straight Climbing Wall Curved Wheel Swinger** 

**Sonic Spinner** 

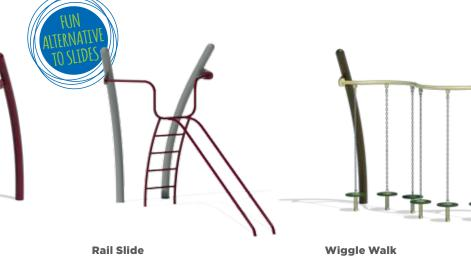








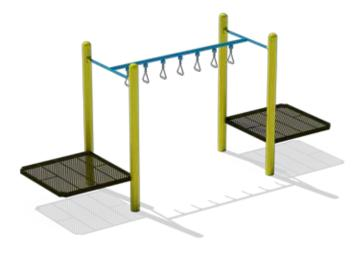
**Curved Climbing Wall** 

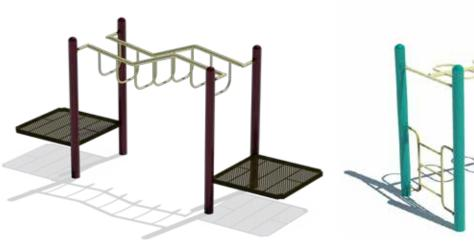


**Inverted Arched Tri-Rung Active Transition Connection** 

**C-line to 36" Active Transition** 










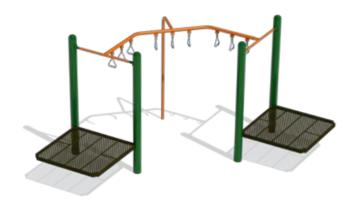
**Over Under** 

**Trapeze Ring** 

**Wavy Deep Rung** 

**Loop Rung** 









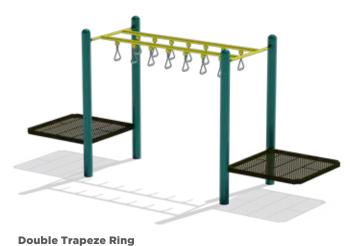
**Straight Tri-Rung** 

90° Trapeze Ring

Offset Straight Rung

90° Loop Rung Overhead Ladder









360° Orbital

270° Loop Rung 5" posts only.






10' Track Ride



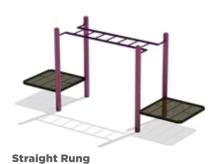
Single Parallel Bar





**Double Parallel Bar** 

90° Tri-Rung

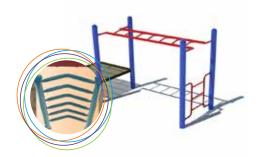






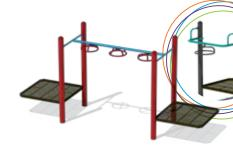
**Wavy Straight Rung** 

**Under Arch Bridge Tri-Rung** 



**Arched Straight** 





**Zig-Zag Straight** 

**Three Wheel and Single Wheel Swinger** 

# Connectors & Bridges

Connectors between decks provide new play experiences and create needed space between decks and the climbers on them.



**Chain Bridge** 

**Chain Link Deck-to-Deck** 

Deck height options: 60" - 96"



**Lily Pad Weave** 

Also available as an independent play item! Ask your SRP Certified Partner today!







# **Connectors & Bridges**



#### 90° Bridge

Constructed from 12 gauge hot-rolled punched steel. Galvanized steel guard rails with a powder coated finish. Use between decks of equal height. Compatible with 48" and 36" grids. Deck height options: 12" – 96".



#### Suspension

One-piece bridge, constructed from 12 gauge hot-rolled punched steel. Galvanized steel guard rails with a powder coat finish. Use between two equal deck heights. Deck height options: 12" – 96"



Constructed of durable polyethylene with a textured finish for traction. Galvanized steel frame with powder coat finish. Use between two equal deck heights. Deck height options: 12" – 30".



#### **Ground Level Arch**

Use this ground level arch bridge as a freestanding play event for climbing and crawling or in a trike track path.



### **Lily Pad**

Steps are constructed of durable HDPE plastic panel with a texture finish for traction. Galvanized steel frame with a powder coat finish. Use between two equal deck heights. Also available as ground-to-deck. Deck height options: 12" - 48".



Steps are constructed of durable polyethylene with a textured finish for traction. Galvanized steel frame with a powder coat finish. Use between two equal deck heights. Also available as ground-to-deck. Deck height options: 12".

# Stairs & Ramps

All stairs are available as ground-to-deck or deck-to-deck units. Stairs are made from 12 gauge hot-rolled punched steel. Additional features include treads and stringers, perforated surface, handrails, gates and barriers, round steel tube, and powder coating. You can also make your play structure ADA accessible with an ADA Ramp or Transfer Station.



Not ADA compliant.



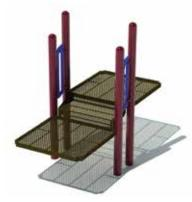
Length options: 4′, 6′, and 8′ can be deck-to-deck or ground-to-deck.

Available with barriers or handrails.



**Single Step** 

Deck height options: 12" and 16".



**ADA Transition Stair** 

Deck height options: 12", 16", 24", and 36" height increments.



**Vertical Panel Ladder** 

Deck height options: 16", 18", 24", 36", and 48".



**Deck-to-Deck Stairs** 

Available in 21" and 33" increments. Available ADA height options: 12", 16", 24", and 36".



**Ground-to-Deck Stairs** 


Deck height options: 24", 36", 48", 60", 72", and 96".



**ADA Transfer Station** 

Left or right turn. Deck height options: 36" and 48".

112 Playgrounds | 800.327.8774 | Visit us online for exclusive resources! srpplayground.com 113



## Roofs

Our roofs keep children protected from the elements while providing your site with great visual appeal.

#### Roto-Molded Roofs



# Modular Shade Roofs

Provide extra sun protection and style to your playground. Modular shades are perfect for all playgrounds, large or small.











Crescent

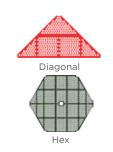
Hexagon

Octagon

## **Decks**


Customize your structure even more by choosing your decking! Choose shape and color with the options below.

# **Deck Shapes**













Red, blue, and green decks will take 4-6 additional weeks for delivery.









# **Panels**

Not only do panels add interesting elements to your play structure, they promote learning outside of the classroom. Ask your SRP Certified Partner about adding these fun components to your new or existing playground!



**Din-o-Find Activity Panel Set** 

Includes: three dinosaur-themed panel toppers, and activity panel.



**Monster Seek Activity Panel Set** 

Includes: four monster-themed panel toppers, and activity panel.



**Pirate Find Activity Panel Set** 

Includes: five pirate-themed panel toppers, and activity panel.



**Transportation Finder Activity Panel Set** 

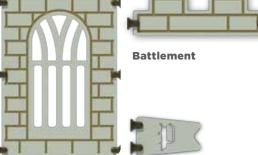
Includes: four transportation-themed panel toppers, and activity panel.



**Castle Entrance** 



**Castle Window** 



**Castle Pennant** 



**Animal Finger Maze** 



**Wonders of the World Finger Maze** 





**Piano Interactive Music with Sound** 

Requires three D size batteries (not included with purchase).



**Fire Engine Truck** 




Back



**Fire Engine Truck Door** 






**Fire Engine Truck Ladder** 



**Express** 



**Puppet** 



**Puppet Show** 



**Pipe Wall** 



**Pipe Wall with Wheel** 



**Airport Map** 



**Parts of a Plane** 



**Radial Engine** 



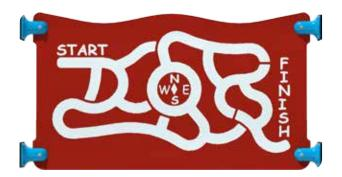
Clockworks



Flight Control

116 Playgrounds | 800.327.8774 | Visit us online for exclusive resources! srpplayground.com 117

# **Panels**



Half Maze ADA



Half Gear ADA



Half Drive Shift ADA

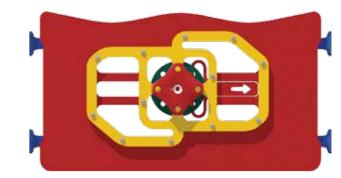


State


Back
USA Map



Half Push ADA




**Half Yoke Motion ADA** 



Driving



**Ball Turn** 



Airplane



Back

Race Car



Spanish



Sign Language

Back



Front **Braille** 



Back



Concentration



Clock



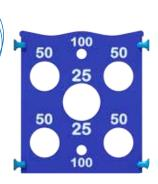
Spelling



**Alpha** 



Gear




**Ball Toss** 



Slotted



Starburst




Geo



**Crawl Through** 



Bubble

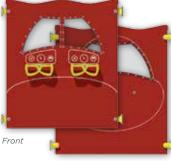


Available for all 50 states.

**Spaceship** 

**Porthole** 

srpplaygroun<mark>d.c</mark>om 121













. PANELS WITH .



**Below Deck Bench** 





design added to any of our HDPE Plastic Panel colors to make your playground your own for a little bit more. Take a look at some of our past projects for inspiration. Get creative! If you can dream it, we can create it.

custom panel examples

**\**andoval

Top off your structure posts with one of our panel toppers.

Available toppers: A. Butterfly 1, B. Giraffe, C. Fish, D. Ikhthus, E. Dove, F. Circle Banner, G. Butterfly 3, H. Smiling Sunshine,

Available on structures with 5" or 3.5" posts.

Cape Coral

**Custom Panels** 

Ask your SRP Certified Partner

how you can get your custom

ABCDEFGHIJKLMNO

Panel Toppers

I. Butterfly 2, J. Half Moon





**Dinosaur** 

**Alien Maze** 



**Solar System** 

Butterfly

5'-6" 5'-0" 4"-6" 4"-0"

**Frog Crawl Through Jump Touch** 

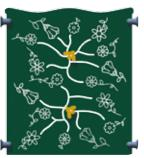


Toucan





**Window with Seat** 



**Honey Bee** 

**Gas Station** 












Snake



Window

**Store Front** 

# Independent Play

# **BOOST YOUR PLAY!**

It's hard to overestimate the value of independent play for toddlers and children. We offer a wide range of independent play events that encourage children to explore our imaginative and individualized play components.

# . IN THIS . Section

Musical Play ...... Dramatic Play......130 Social, Creative, Sand, & Water 132 Climbers... Slides .... Overhead Ladders..... Stainless Steel Series...... ...142 ..144 Motion Play ... Balance Events... Sports Play & Accessories......147 Physical Fitness..

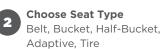


A swing set that fulfills your needs and design wishes is well within reach with our wide selection of options. We have full bucket seats, half bucket seats, and belt seats for children. These are tough, all-season swings made for lots of heavy use. They come in a wide variety of colors to match your playground color scheme. Clevis fasteners are standard on every swing. This child-friendly hardware is the best way to meet safety standards.

# design your swing set



**Choose Swing Set Frame Type** Bi-Pod, Tri-Pod, Single 5" Post, Arched 3.5" or 5" Post





**Choose Chain Type** Standard Galvanized, Yellow Plastisol Coated



**Choose Bay Count** and Colors



# **Arch Swing Frames**

The 3.5" and 5" arch swing frames are constructed of the same high quality steel tubing used in our play structures. The entire frame is powder coated to match your playground structure(s).



#### 5" Arch Swing Frame

| Bays      | Item Number | Use Zone      | MSRP    |
|-----------|-------------|---------------|---------|
| 1         | 90015501XX  | 24′ x 32′     | \$2,033 |
| 2         | 90015502XX  | 36′ x 32′     | \$3,330 |
| 3         | 90015503XX  | 48′ x 32′     | \$4,627 |
| 4         | 90015504XX  | 58′ x 32′     | \$5,921 |
| Add-A-Bay | 90915500XX  | Add 11' x 32' | \$1,300 |

#### 3.5" Arch Swing Frame

| Bays      | Item Number | Use Zone      | MSRP    |
|-----------|-------------|---------------|---------|
| 1         | 90015201XX  | 24' x 32'     | \$1,386 |
| 2         | 90015202XX  | 36′ x 32′     | \$2,138 |
| 3         | 90015203XX  | 48′ x 32′     | \$2,889 |
| 4         | 90015204XX  | 58′ x 32′     | \$3,639 |
| Add-A-Bay | 90915200XX  | Add 11' x 32' | \$755   |



#### **5" Single Post Swing Frame**

Space saving! The entire frame is constructed of 5" tubing and powder coated to match your playground. See page 164 for color options.

| Bays      | Item Number | Use Zone      | MSRP    |
|-----------|-------------|---------------|---------|
| 1         | EFR0051XX   | 24′ x 32′     | \$1,035 |
| 2         | EFR0052XX   | 36′ x 32′     | \$1,848 |
| 3         | EFR0053XX   | 47' x 32'     | \$2,737 |
| 4         | EFR0054XX   | 59′ x 32′     | \$3,623 |
| Add-A-Bay | EFR0083XX   | Add 11' x 32' | \$890   |



The Bi-Pod frames use 2%" galvanized pipe for the legs and top bar, and powder coated aluminum castings for their junctions. See page 164 for color options.

| Bays  | Item Number | Use Zone      | MSRP    |
|---|-------------|---------------|---------|
| 1   | 90015401XX  | 25′ x 32′     | \$654   |
| 2   | 90015402XX  | 36′ x 32′     | \$1,117 |
| 3   | 90015403XX  | 47' x 32'     | \$1,582 |
| 4   | 90015404XX  | 58′ x 32′     | \$2,045 |
| Add-A-Bay   | 90915400XX  | Add 11' x 32' | \$513   |
| Powder Coated Frame per bay Item #: Swing PC Charge |             |               |         |



#### 5" Single Post Swing Frame with Shade

Children of all ages can enjoy swinging fun while shaded from the sun. Canopy shade is available in any of our fabric colors. See page 164 for color options.

| Bays | Item Number | Use Zone  | MSRP    |
|------|-------------|-----------|---------|
| 1    | TFR09035XX  | 24' x 32' | \$3,219 |
| 2    | TFR08980XX  | 36′ x 32′ | \$4,554 |
| 3    | TFR09051XX  | 47' x 32' | \$5,957 |
| 4    | TFR09054XX  | 58′ x 32′ | \$7,358 |



#### **Tri-Pod Swing Frame**

The advantage of the Tri-Pod frame is the ability to go up to a height of 10' for added fun. These frames use 2%" galvanized pipe for the legs and top bar, and powder coated aluminum castings for their junctions. See page 164 for color options.

| Ht.          | Bays       | Item Number      | Use Zone         | MSRP    |
|--------------|------------|------------------|------------------|---------|
| 1            |            | 90015301XX       | 33' x 32'        | \$783   |
| 2            |            | 90015302XX       | 45′ x 32′        | \$1,280 |
| <b>8′</b> 3  |            | 90015303XX       | 56′ x 32′        | \$1,793 |
| 4            |            | 90015304XX       | 67′ x 32′        | \$2,304 |
| Ac           | dd-A-Bay   | 90015300XX       | 33' x 32'        | \$517   |
| 1            |            | 90015311XX       | 36′ x 40′        | \$877   |
| 2            |            | 90015312XX       | 47′ x 40′        | \$1,364 |
| <b>10′</b> 3 |            | 90015313XX       | 58′ x 40′        | \$1,910 |
| 4            |            | 90015314XX       | 69′ x 40′        | \$2,462 |
| Ac           | dd-A-Bay   | 90015391XX       | Add 11' x 32'    | \$553   |
| Po           | wder Coate | ed Frame per bay | Item #: Swing PC | Charge  |



#### **5" Arched Tire Swing Frame**

The entire frame is constructed of 5" steel tubing and powder coated to match your playground. See page 164 for color options.

| Bays      | Item Number | Use Zone      | MSRP    |
|-----------|-------------|---------------|---------|
| 1         | 90015991XX  | 22′ x 28′     | \$2,145 |
| 2         | 90015992XX  | 22' x 44'     | \$3,546 |
| 3         | 90015993XX  | 22′ x 59′     | \$4,948 |
| 4         | 90015994XX  | 22′ x 74′     | \$6,350 |
| Add-A-Bay | 90945900XX  | Add 11' x 32' | \$1,406 |



#### 3.5" Arched Frame and Team Seat Swing

The Team Swing lets children play and swing together to experience the thrills of speed and movement. Final design may differ from rendering above.

#### **Tire Swing and Chain Sets**

Each set includes one tire and all necessary chain and hardware for each swing bay. Order one item number per bay ordered. Roto-molded tires available in any of our plastic colors. See page 164 for color options.



| Description                              | Item Number MSRP   |
|--|--------------------|
| Black w/ galvanized chain set            | 90015804XX \$260   |
| Black w/ plastisol coated chain set      | 90015803XX \$385   |
| Roto-molded w/ galvanized chain set      | 90015802XX \$235   |
| Roto-molded w/ plastisol coated chain se | t 90015801XX \$351 |



#### Half and Full Bucket Seats

These seats have unique high backs for added support and comfort, plus full stainless steel inserts. Half bucket seats are also available with optional safety chain (see above; sold separately). Each item number includes two seats and all necessary chain and hardware for each swing bay. Order one item number per bay ordered. Available in red, yellow, green, blue and black. The Full Bucket Seats are intended for children ages 6 months to 2 years old with a chain length of 54". The Half Bucket Seats are for children ages 2 to 5 years old with a chain length of 58".

|   | Description             | Item Number | MSRP   |
|---|-------------------------|-------------|--------|
|   | 8' Plastisol Chain Set  | 90015230XX  | \$379  |
| A | 8' Galvanized Chain Set | 90015130XX  | \$276  |
|   | 8' Plastisol Chain Set  | 90015220XX  | \$315  |
|   | 8' Galvanized Chain Set | 90015120XX  | \$203  |
| С | Half Bucket Seat Chain  | S-11        | \$4.41 |



# **Adaptive Swing Seat**

Our adaptive swing seat was designed and made for children with disabilities. The smooth rounded design and wide seat area makes this swing comfortable and appealing for your play area.

- Roto-molded plastic construction
- ADA compliant
- Seating area: 18" wide x 28" high
- Ages 2-5, 5 12
- Optional 5-point harness
- One or two seats per bay

|   | Description               | Item Number | MSRP  |
|---|---------------------------|-------------|-------|
|   | Harness                   | ADP-02      | \$114 |
|   | Seat                      | ADP-03      | \$467 |
| A | Chain Set                 | ADP-04      | \$55  |
|   | Seat w/ Chain and Harness | ADP-05      | \$633 |
| В | Harness                   | ADP-22      | \$114 |
|   | Seat                      | ADP-23      | \$246 |
|   | Chain Set                 | ADP-24      | \$55  |
|   | Seat w/ Chain and Harness | ADP-25XX    | \$387 |



### **Belt Seats**

#### **Belt Seat**

Molded seat with galvanized triangle hardware. This tough swing seat has high carbon steel spring inserts to resist vandalism. 6"x24". Available in red, yellow, green, blue, black and tan.

## **Best Belt Seat**

Our finest belt seat. Molded in stainless steel insert with internal reinforcing grommets. Available in blue, green, yellow, black, and tan. 5.5"x 26/25".

Each set includes two seats and all necessary chain and hardware for each swing bay. Order one item number per bay ordered.

#### **Belt Seats**

| Description                  | Item Number | MSRP  |
|------------------------------|-------------|-------|
| Seat w/ 8′ Galvanized Chain  | 90015108XX  | \$150 |
| Seat w/ 10' Galvanized Chain | 90015110XX  | \$163 |
| Seat w/ 8' Plastisol Chain   | 90015208XX  | \$272 |
| Seat w/ 10' Plastisol Chain  | 90015210XX  | \$324 |

#### **Replacement Chains**

| Description                          | Item Number | MSRP  |
|--------------------------------------|-------------|-------|
| 4/0 Heavy Duty Galv. Chain (per in.) | H-40        | \$.16 |
| 68" Plastisol Coated Chain (per pr.) | 90015668XX  | \$94  |
| 91" Plastisol Coated Chain (per pr.) | 90015685XX  | \$109 |
| 54" Plastisol Coated Chain (per pr.) | 90015748XX  | \$74  |
| 58" Plastisol Coated Chain (per pr.) | 90015752XX  | \$83  |

#### **Replacement Seats**

| Description                  | Item Number | MSRP |
|------------------------------|-------------|------|
| Belt Replacement Seat        | S-02        | \$30 |
| Half Bucket Replacement Seat | S-24        | \$55 |
| Full Bucket Replacement Seat | S-25        | \$81 |

# **Swing Hardware**

Keep your swings swinging! Don't let old worn out swing hangers or s-hooks slow down the fun. We make replacing your swing hardware easy with our selection below.

















#### **Ductile Iron Swing Hangers**

These high quality ductile iron swing hangers have a steel bolt that suspends a tough bronze bushing.

| Description  | Item Number | MSRP |
|--|-------------|------|
| <b>A</b> 2 <sup>3</sup> / <sub>8</sub> " Top Bar             | SH-09       | \$18 |
| <b>B</b> 3½" Top Bar   | SH-10       | \$27 |
| <b>C</b> 2 <sup>3</sup> / <sub>8</sub> " Top Bar with Clevis | SH-23       | \$19 |
| <b>D</b> 3½" Top Bar with Clevis                             | SH-24       | \$25 |

#### **Stamped Steel Swing Hangers**

These high quality stamped steel swing hangers have a steel pivot bolt that suspends a tough bronze bushing.

| Description            | Item Number | MSRP        |   |
|------------------------|-------------|-------------|---|
| <b>E</b> 2³∕8″ Top Bar | SH-35       | \$15        |   |
| <b>F</b> 3½" Top Bar   | SH-36       | \$19        |   |
| <b>G</b> 4½" Top Bar   | SH-37       | \$21        | • |
| <b>H</b> 5" Top Bar    | SH-38       | <b>⊅</b> ∠I |   |



#### **Stainless Steel Clevis Connectors**

Alternate to s-hooks, galvanized tamper-resistant clevis connectors are available as single or double.

| Description            | Item Number | MSRP |
|------------------------|-------------|------|
| ■ Single Clevis        | SH-40       | \$4  |
| <b>J</b> Clevis Key    | SH-41       | \$2  |
| <b>K</b> Double Clevis | SH-42       | \$6  |



#### S-hooks

Commercial grade, 3/8" diameter. S-hooks offered in galvanized large loop, zinc plated or zinc plated large loop.

| Description                           | Item Number | MSRP   |
|---------------------------------------|-------------|--------|
| <b>N</b> Galvanized Large Loop S-hook | H-14        |        |
| O Zinc Plated S-hook                  | H-04        | \$1.10 |
| P Zinc Plated Large Loop S-hook       | H-24        |        |



#### **Replacement Pendulums**

Includes bronze bushing and fits both ductile iron and stamped steel hangers.

| Description                     | Item Number | MSRP |
|---------------------------------|-------------|------|
| <b>L</b> Replacement Pendulum 1 | RP-01       | \$7  |
| ■ Replacement Clevis Pendulum 2 | RP-02       | Φ/   |



#### **Beveled Swing Pads** \$110

Add protection below each swing in areas where in-fill type surfacing is used to minimize displacement of surfacing. Item #: WM-05

# Musical Play

Children of all ages enjoy exploring sound and music. This activity encourages children to both hear and make music. Musical play promotes listening, language, math, and science skills, as well as both individual and group play. Choose from the instruments that allow





**Contrabass Chimes** \$6,120 7 aluminum chimes, 2 mallet poles, 4 mallets, in-ground install only.



**Yantzee** \$4,800

10 note resonated mealophone, aluminum bars, 2 mallets, 2 brawn recycled plastic posts for in-ground install.



**Tuned Drums** starting at \$3,480

The Tuned Drums comes as a set of 5 PVC hand drums. It includes caps for in-ground install. Also available for toddlers.



**Merry** \$2,813

11 note resonated metalophone, aluminum resonators and bars, 2 mallets, 2 brown recycled plastic posts for in-ground install.



**Bongos** 

In-ground Mount \$1,645 Item #: TFR19774XX

Surface Mount \$1,702 Item #: ASM2144XX



**Single Post Bongos** 

Instrument \$1,017 Item #: 77136

In-ground Kit \$1,049 Item #: 77136-IG



**Upright Piano** 

Instrument \$1,403 Item #: 77133

In-ground Kit \$1,696 Item #: 77133-IG



......

Lady Bug Drum \$2,258

24" Freestanding Item #: 77149



#### **Sound Wave**

Instrument \$2,029 Item #: 77135

In-ground Kit \$212 Item #: 77135-IG



#### **Mini Sound Wave**

Instrument \$1,769 Item #: 77126

In-ground Kit \$212 Item #: 77135-IG



#### Glockenspiel

Freestanding \$806 Item #: 77131 Instrument Only \$660 Item #: 77131-P

In-ground Kit \$838 Item #: 77131-IG

**Dramatic Play Vehicles and Houses** 



Dramatic play options provide a sense of the magical world of childhood where children become the players in dramas as bold as life.

**◄ RTown Helicopter** \$20,037

Helicopter Approx. Size: 5.5' x 19.5' x 9.75' Hexagon Umbrella Approx. Size: 12.25' Item #: 47503



RTown School Bus \$8,668

Approx. Size: 3.5' x 9.75' x 4.25' Item #: 47501



Off Road Truck \$8,902

Approx. Size: 4.25' x 9.5' x 4.5' Item #: 49222



**Cottage** \$4,724

Approx. Size: 3.25' x 6.25' x 4.75' Item #: TFR0560XX







RTown Church \$3,543

Approx. Size: 4' x 6' x 8.5' Item #: 47510



RTown Cottage \$3,543

Approx. Size: 4' x 6' x 8.5' Item #: 47508



**Brick Cottage** \$4,673

Approx. Size: 4.5' x 4.5' x 7.5' Item #: 47209



**Polytone Playhouse** \$3,334

Interior options sold separately. Approx. Size: 5' x 5' x 6.5' Item #: 47203



**Gas Station** \$3,543

Approx. Size: 4' x 5.5' x 7.5' Item #: 49201FT



**Stone Cottage** \$3,334

Approx. Size: 4.5' x 4.5' x 7.5' Item #: 47207



Barn Playhouse \$5,269

Approx. Size: 6' x 6' x 7' Item #: 47220



**Pioneer Playhouse** \$3,945

Approx. Size: 6' x 6' x 7' Item #: 47103TT



Beach House \$4,616

Approx. Size: 8.25' x 6.125' x 7' Item #: 60206



**Sand Chalet** \$6,444

Approx. Size: 5' x 6.75' x 5.5' Item #: 60207



# Social, Creative, Sand, and Water Play

Social and creative arts products provide curriculum supports for a workable outdoor classroom.

#### **Talk Tube**

| Description                              | Item Number | MSRP  |
|--|-------------|-------|
| Freestanding,<br>3.5" post with fittings | TFR04700XX  | \$396 |
| Freestanding,<br>5" post with fittings   | TFR04699XX  | \$453 |



#### Paint Station \$923

ADA accessible. Polycarbonate paint surface is unbreakable and washes off easily. Fits standard reusable cups. Item #: 9000005XX



#### **Whale Sand Water Table**

| Description | Item Number | MSRP    |
|-------------|-------------|---------|
| Table       | 90000007XX  | \$1,566 |
| Cover       | 90000009XX  | \$339   |



#### Cafe Table \$164

This versatile light weight table can be used as a freestanding item or included in a playhouse. 24" dia. x 24" ht. Lily pads sold separately Item #: TFR15931XX



#### **Ground Level Arch Bridge** \$3,341

Use this optional bridge to complete your Trike Track or have it as a freestanding play event for climbing and crawling.

Item #: TFR13389XX

Rubber track not included; · additional surfacing options on pages 160-161

#### Trike Track \$3,660

Includes Freestanding Gas Station, Freestanding Store Front, a Pair of Talk Tubes, and your choice of three Traffic Signs. Rubber track and Ground Level Arch Bridge not included. See page 147 for traffic signs. Item #: PS3-28227



# **Bubble Walls**

Roto-molded panels and powder coated posts in your choice of colors on page 164. Highest point is 7', except where noted. Other configurations available.







Half Bubble Wall \$2,717

Use Zone: 14' x 30' Item #: AFR0090XX




**4-Section Bubble Wall**\$2,874

Use Zone: 14' x 30'

Item #: EFR0068XX

#### Chain Link Walls

Roto-molded links and powder coated posts in your choice of colors offer a unique and challenging climbing experience. See page 164 for color options.



#### Chain Link Circle \$4,118

Use Zone: 24' x 24' Item #: TFR08828



### All-Out Chain Link Wall \$4,118

Use Zone: 24' x 24' Item #: TFR08826XX



#### 3-Section Chain Link Wall \$2,295

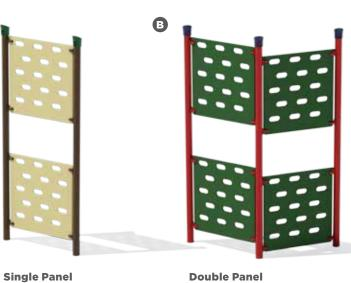
Use Zone: 14' x 30' Item #: TFR08456XX

# Panel Climbers

Unique hand and foot holds give just the right amount of challenge for a climb to the top! Polyethylene panels are 3/4" high-strength in your choice of panel colors on 3.5" (shown) or 5" posts. See page 164 for color options. Also available in single panels for younger age groups.

|          | Post Diameter          | Item Number | Use Zone  | Actual Size | MSRP    |
|----------|------------------------|-------------|-----------|-------------|---------|
| •        | 3.5″                   | AFR0056XX   | 101 171   | 4' x 1'     | \$898   |
| Α        | 5″                     | EFR0026XX   | 16′ x 13′ | 4 X I       | \$1,546 |
| •        | 3.5"                   | AFR0058XX   | 18' x 16' | 6' x 4'     | \$1,600 |
| B        | 5″                     | EFR0028XX   | 10 X 10   | 0 X 4       | \$2,686 |
| 0        | 3.5"                   | AFR0060XX   |           | 10' x 4'    | \$2,302 |
| G        | 5" EFR0030XX 22' x 16' | 10 x 4      | \$3,856   |             |         |
| 0        | 3.5"                   | AFR0068XX   | 101 171   | 4' x 1'     | \$452   |
| <b>D</b> | 5″                     | EFR0038XX   | 16′ x 13′ | 4 X I       | \$775   |
| Ο        | 3.5"                   | AFR0070XX   | 18' x 16' | 6' x 4'     | \$803   |
| <b>9</b> | 5″                     | EFR0040XX   | 18. X 10. | 0 x 4       | \$1,117 |
|          | 3.5"                   | AFR0072XX   | 22' x 16' | 10' x 4'    | \$1,153 |
| 9        | 5"                     | EFR0042XX   |           |             | \$1,928 |











**Junior Double Panel** 



**Junior Triple Panel** 



# **Traditional Climbers**

Traditional climbers offer a big bang for your buck by accommodating many children in a small area. Make your climber as colorful as you like! Color options are listed on page 164.

#### **◄ Climbing Wall** \$1,247

High-strength chain and rungs create a great single challenge. Use Zone: 20' x 12' Item #: 90007003XX



Camel Back Kids \$1,807 Use Zone: 27' x 15' Item #: 90007112XX





Fire Station Climber \$2,253 Use Zone: 26' x 26' Item #: TFR05580XX



Zany Zipper Arch \$1,029 Use Zone: 28' x 14' Item #: 90007113XX



**Mountain Climber** 

|        | Item Number |           |        |
|--------|-------------|-----------|--------|
| Single | TFR15831XX  | 16' x 6'  | \$1,12 |
| Double | TFR14201XX  | 37′ x 20′ | \$2,48 |



**Single Hump Camel Climber** \$876

Use Zone: 17' x 14' Item #: TFR16968XX



Lateral Rock Wall \$3,590 Use Zone: 21' x 13' Item #: 85134



Kiddie Kave \$3,145 Use Zone: 20.5' x 20.5' Item #: AFR0036XX





 Tri-Pent
 \$1,255
 Half Dome
 \$5,788

 Use Zone: 21' x 21'
 Use Zone: 27' x 20'

 Item #: 87000023XX
 Item #: 87000024XX



7,788 **Mini Half Dome** \$2,324 4 20' Use Zone: 20' x 18' 1024XX Item #: 87000026XX



**Mole Hill** \$5,993 Use Zone: 26' x 26' Item #: 87000010XX



**Mini Arch** \$1,355 Use Zone: 20' x 17' Item #: 87000011XX



**C Hedge** \$3,002 Use Zone: 27' x 27' Item #: 87000012XX



**Criss-Cross** \$2,343 Use Zone: 25' x 16' Item #: 87000034XX




**Ring** \$4,817 Use Zone: 27' x 27' Item #: 87000018XX



**C Bridge 2** \$3,120 Use Zone: 27' x 21' Item #: 87000038XX



**Mound** \$8,986 Use Zone: 27' x 27' Item #: 87000016XX



**C Bridge** \$4,081 Use Zone: 26' x 24' Item #: 87000032XX



**Half Arch** \$2,478 Use Zone: 26' x 20' Item #: 87000014XX



**Hump** \$3,086 Use Zone: 24' x 24' Item #: 87000020XX



**Mountain** \$11,721 Use Zone: 27' x 27' Item #: 87000021XX




**Tri-Hex** \$1,255 Use Zone: 18' x 15' Item #: 87000022XX

# Slides

Slides provide an exhilarating experience and are often the excitement that encourages children to climb. The variety of slides we offer give children of all ages appropriate sliding options.

|          | Length | Item Number | Use Zone  | MSRP     |   |
|----------|--------|-------------|-----------|----------|---|
| <b>A</b> | 36"    | AFR0138XX   | 17' x 23' | \$3,464  |   |
|          | 48"    | AFR0139XX   | 27′ x 16′ | \$4,834  | ] |
|          | 60"    | AFR0140XX   | 28' x 17' | \$6,427  |   |
| <b>B</b> | 36"    | AFR0136XX   | 17′ x 23′ | . ¢7.610 |   |
|          | 48"    | AFR0137XX   | 21′ x 25′ | \$3,610  |   |
|          | 48"    | AFR0130XX   | 16′ x 27′ | \$3,308  | ] |
| G        | 60"    | AFR0131XX   | 15′ x 27  | \$3,465  |   |
|          | 72"    | AFR0132XX   | 15′ x 30′ | \$3,753  |   |



Length

Item Number



Triple Rail

Available deck heights: 36", 48", and 60"



Available deck heights: 36", and 48"



**Use Zone** 

MSRP

Available deck heights: 48", 60", and 72"

Wave



**Open Spiral** 

Available deck heights:



**Double Wall** 

Available deck heights: 36", 48", and 60"

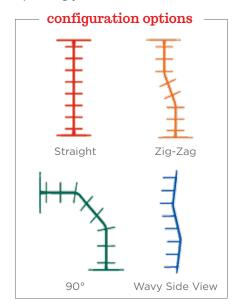


**Double Wide** 

Available deck heights:

# **Overhead Ladders**

- Straight horizontal ladders: 3.5" and 5" posts use zone 16' x 21', actual size 4' x 9'
- 90° Horizontal ladders: use zone 21' x 21', actual size 9' x 9'
- Below are the four configuration options available for all overhead ladders – excluding Track Ride.
   Please refer to these when planning your installation.







Straight Tri-Rung \$2,608

Item #: AFR0110XX



Wavy Straight Rung \$2,557

Item #: AFR0114XX

# Overhead Ladders



**Over Under** \$2,839 Item #: AFR0165XX



**Offset Straight Rung** \$3,443 Item #: AFR0167XX



Arched Straight Rung \$2,540 Item #: AFR0092XX



**Three Wheel Swinger** \$1,951 Item #: AFRO116XX



**90° Tri-Rung** \$2,607 Item #: AFR0112XX



**Straight Rung** \$1,977 Item #: AFR0108XX



**Loop Rung** \$2,640 Item #: AFR0104XX



**90° Loop Rung** \$2,718 Item #: AFR0106XX



**Zig-Zag Straight Rung** \$2,554 Item #: EFR0078XX



**10' Track Ride** \$2,673 Item #: AFR0118XX



**Double Parallel Bar** \$2,436 Item #: AFR0096XX



**Single Parallel Bar** \$2,140 Item #: AFR0094XX



**Trapeze Ring** \$2,655 Item #: AFR0098XX



**Double Trapeze Ring** \$2,814 Item #: AFRO100XX



**90° Trapeze Ring** \$2,732 Item #: AFR0102XX



**360° Orbital Ladder** \$3,373 Item #: EFRO072XX



Wavy Deep Rung \$2,741 Item #: TFR01339XX



**Zig-Zag Tri-Rung** \$2,676 Item #: EFRO080XX



# **ALL NEW!**

# Stainless Steel Series Powered by Playdale

The new Stainless Steel Series Powered by Playdale Playgrounds provides children with new and exciting play activities! The high quality stainless steel material is built to last. This series incorporates fun and innovative play events that allow for children of all abilities to play.



SCAN HERE!



Rota Bounce \$5,664

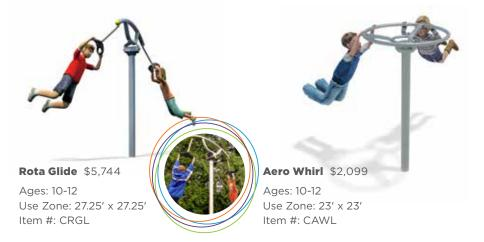
Ages: 5-12 Use Zone: 23' x 23' Item #: CRTB



**Spinner** \$2,415

Ages: 2-12 Use Zone: 14' x 14' Item #: CSPN







**Air Glider** \$12,478

Ages: 10-12 Use Zone: 23' x 23' Item #: CAGD





**The Orbit** \$7,555

Ages: 2-12 Use Zone: 18' x 18' Item #: CORBT





**Rota Rock** \$4,612

Ages: 5-12 Use Zone: 18' x 18' Item #: CRTR

# **Motion Play**

Spring toys are valuable additions to play when grouped in clusters to encourage social play. We recommend motion play toys to be purchased in pairs or triplets. These spring riders are constructed of the same high quality dense polyethylene sheet used to make the activity panels for SRP's modular systems. They feature a common use zone of  $17' \times 17'$  unless otherwise noted below.



**Tanker Truck** \$6,824 Use Zone: 26' x 26' Item #: TFR0551XX



**Bear** \$1,260 Item #: TFS0020XX



**2 Seat Shuttle** \$1,195 Item #: 90018315XX





**Fire Truck** 

| 1 Seat | 90018307XX | \$1,049 |
|--------|------------|---------|
| 2 Seat | 90018317XX | \$1,195 |



**Surf Rider** \$889 Use zone: 14' x 17' Item #: 90018002XX



#### Motorcycles

| Descr.                                | Item Number | MSRP    |  |
|---------------------------------------|-------------|---------|--|
| 1-Seat                                | TFS0025XX   | \$1,462 |  |
| 2-Seat                                | TFS0023XX   | \$1,699 |  |
| Police                                | TFS0014XX   | \$1,867 |  |
| 1 seat motorcycle not pictured above. |             |         |  |



**EMS & Fire Truck** 

| Descr. | Item Number | MSRP    |
|--------|-------------|---------|
| EMS    | TFS0015XX   | \$1.867 |
| Fire   | TFS0022XX   | Φ1,007  |



**Airplane Rocker** \$1,049 Use zone: 17' x 17'

Item #: TFR0553XX

#### Spin-About

Spin like a top with this great motion activity! Available in sports themes and your choice of powder coat and panel colors.

Use zone: 15' x 15'

| Item Number | MSRP   |
|-------------|--|
| TFR08714XX  | \$1,003  |
| TFR16588XX  |  |
| TFR16596XX  | ¢1 100   |
| TFR16594XX  | \$1,128  |
| TFR16590XX  |  |
|             | TFR08714XX<br>TFR16588XX<br>TFR16596XX<br>TFR16594XX |



Original





Wally the Whale Rider \$567

Available in blue or teal
Item #: 90018201XX



Classic Teeter 2 \$811

Heavy-duty elevated galvanized powder coated frame with aluminum seats. Tires included!

Item #: 90017009XX



**Freddie the Frog Rider** \$567 Available in green or spring green Item #: 90018202XX



**Sand Digger** 

| Description       | Item Number | MSRP         |
|-------------------|-------------|--------------|
| Digger            | 90017110    | \$904        |
| ADA Digger        | 90017111    | <b></b> Ф904 |
| Design subject to | change      |              |



2 Seat Retro Rocker \$792

Galvanized steel spring rocker with two aluminum seats. This two-way spring event develops strength and balance. Item #: 90018204XX

**4 Seat See-Saw** \$2,885

Available in up to three colors: seats and handles, polysheet, and metal (post is black).

Item #: TFR04666XX

## **Balance Events**

These events challenge children and help develop a child's agility and coordination, preparing them for future athleticism. Mastering these balancing events will be the goal of every determined child.

#### **Rubber Mushroom**

Available in three color schemes: blue with red dots, green with yellow dots, and red with green dots. Safe for toddlers.

| Description | Item Number | MSRP  |
|-------------|-------------|-------|
| 11.5"       | MS-02       | \$389 |
| 15.5"       | MS-03       | \$406 |
| 19.5"       | MS-04       | \$429 |





**Zig-Zag Balance Beam** \$358

A more challenging balance event. Use zone: 15' x 19' Item #: 90021016XX



**Balance Beam** 

4" x 4". 12 gauge galvanized steel tubing. Challenging play event for all ages.

|    |      |         | Use Zone  |       |
|----|------|---------|-----------|-------|
| 6′ |      |         | 13′ x 18′ |       |
| 8′ | 9002 | 21008XX | 13' x 20' | \$308 |



**Lily Pad Walk** 

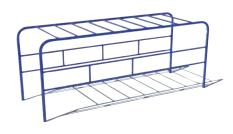
Non-slip roto-molded pads, mounted on steel tubes with powder coated finish. Great for building coordination skills.

|   | Item Number |           |       |
|---|-------------|-----------|-------|
| 5 | 90021100XX  | 15′ x 18′ | \$770 |
| 3 | 90021200XX  | 15′ x 12′ | \$466 |



Log Roll \$902

Use Zone: 21' x 16' Item #: TFR03411XX



**ADA Horizontal Ladder** \$1,078

Use Zone: 23' x 16' Item #: TFR16928XX



**Junior Horizontal Ladder** \$912

Use Zone: 24' x 15' Item #: 90009000XX

# **Sports Play**

Older pre-schoolers and school-aged children desire opportunities to engage in rule-oriented play, which is why we offer a variety of sport and game activities!



#### **Tether Ball and Fireball**

| Description            | Item Number | MSRP  |
|------------------------|-------------|-------|
| Tether Ball with Post  | 60019301XX  | \$271 |
| Fireball and Cord Only | 60019411XX  | \$66  |
| Ball and Cord Only     | 60019311XX  | \$47  |



#### **Soccer Goals**

Encourage teamwork and a healthy lifestyle.

| Description              | Item Number | MSRP    |
|--------------------------|-------------|---------|
| Soccer Goals (2 w/ nets) | 60019202XX  | \$1,064 |
| Replacement Nets (2)     | 60019212XX  | \$341   |

#### Bag Toss Game \$499

Available with or without logo. Set of 4 bags available for \$8.99 Item #: TFR0561XX



# Tr.

**Triple Toss** 

|              | Item Number | MSRP  |
|--------------|-------------|-------|
| with Post    | TRT-10      | \$635 |
| without Post | TRT-03      | \$391 |

## **HDPE** Panel Accessories

Keep the fun going while keeping children safe! Our HDPE panel accessories add imagination and safety to every play environment. Post included.



#### Safety Signs

HDPE polyethylene safety sign

| Description | Size        | Item Number | MSRP  |
|-------------|-------------|-------------|-------|
| Ages 2-5    |             | TFR19771XX  |       |
| Ages 2-12   | 23½" x 15½" | TFR19772XX  | \$282 |
| Ages 5-12   |             | TFR19773XX  |       |



**Stop** \$246

Size: 24" x 24" Item #: TFR08297XX



**Yield** \$246

Size: 24¼" x 24¼" Item #: TFR09022XX



Railroad Crossing \$246

Size: 24" x 24" Item #: TFR12150XX



Traffic Light \$246

Size: 10" x 32" Item #: TFR16072XX



No Parking \$246

Size: 20" x 24" Item #: TFR12151XX



**Custom Banner** \$293

Size varies Item #: 50005311XX

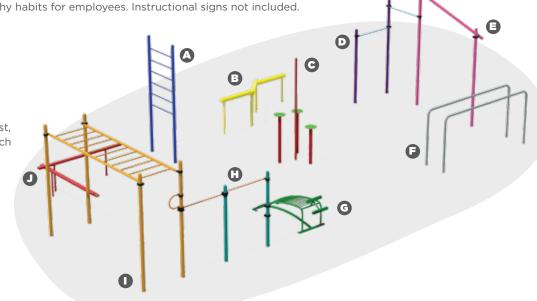
# Physical Fitness

Experience a new level of fitness and comfort with our line of dedicated outdoor fitness equipment. Designed for all fitness levels, Superior's physical fitness equipment is the perfect addition to any outdoor space from beaches, trails, playground areas, ball fields, or even a business park to support healthy habits for employees. Instructional signs not included.

#### **10 Station Course** \$9,466

Includes: A. Vertical Ladder, B. Beam Run, C. Stretching Post, D. Pull/Chin Bars, E. Jump Touch Beam, F. Parallel Bars, G. Sit-Up Bench H. Spring Up Bars, I. Horizontal Ladder, J. Balance Beam


Weight: 1,650 lbs. Item #: 60019400XX





**Horizontal Ladder** \$1,557

Weight: 390 lbs. Item #: 60019409XX



**Spring Up Bars** \$671

Weight: 140 lbs. Item #: 60019410XX



Beam Run \$571

Weight: 325 lbs. Item #: 60019405XX



**Sit-Up Bench** \$1,279

Weight: 100 lbs. Item #: AFT13972XX

Inground Kit Required: FIT14050XX



Parallel Bars \$307

Weight: 150 lbs. Item #: 60019401XX



**Balance Beams** \$565

Weight: 105 lbs. Item #: 60019408XX





**Pull/Chin Up Bars** \$792

Weight: 215 lbs. Item #: 60019403XX



**Jump Touch Beam** \$678

Weight: 185 lbs. Item #: 60019406XX



Vertical Ladder \$647

Weight: 150 lbs. Item #: 60019402XX



Stretching Post \$630

Weight: 80 lbs. Item #: 60019404XX



**Chin Bar** \$517

Item #: AFR0039XX



**Chin Bar 2** \$790

Item #: AFR0122XX



**Chin Bar 3** \$1,171

Item #: AFR0124XX



**Trapeze Bar** \$725

Item #: AFR0040XX

**148 Playgrounds** | **800.327.8774** | *Visit us online for exclusive resources!* srpplayground.com 149

# Physical Fitness



Multi-Stretch \$625
Weight: 100 lbs.
Item #: AFT15084
Inground Kit Required: FIT18503XX



Back Stretcher \$678


Weight: 115 lbs.

Item #: AFT14038


Inground Kit Required: FIT14050XX



Pull-Up/Dip Station \$1,607
Weight: 155 lbs.
Item #: AFT14031
Inground Kit Required: FIT14050XX



S-Jump Beam \$852
Weight: 100 lbs.
Item #: AFT15528
Inground Kit Required: FIT14050XX



# Complete Your Space

No space is complete without Superior products such as Shade, Shelter, Site Amenities, and Skyspan to help you play. relax. live.

# . IN THIS . Section

Shelter, Skyspan ... Indoor Playgrounds.....155 Site Amenities.. Bleachers. Dog Play.. ..160 Surfacing... Borders... . 161



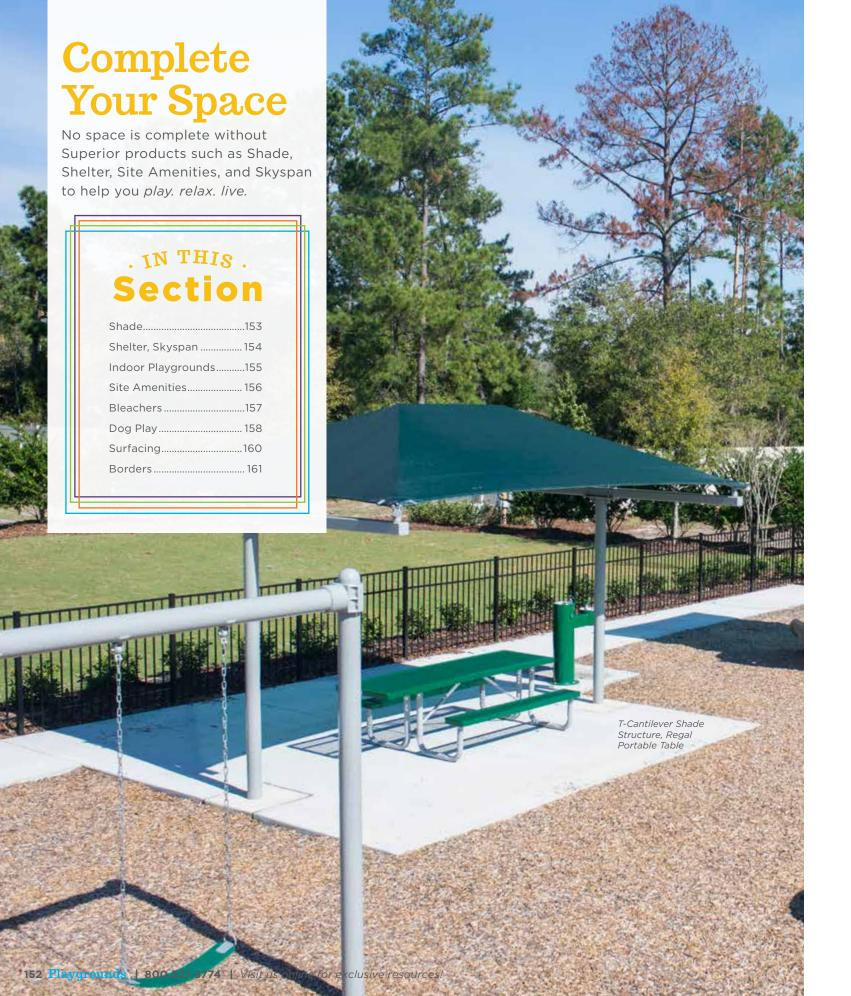
Staying protected just got cooler! Our Shade line delivers creative solutions providing protection from the sun's UV rays for our children and grown-ups alike. Create the perfect outdoor gathering area, no matter the size!











# **Shelter** | srpshelter.com

Need an outdoor shelter, gazebo, or pergola? Look no more! Add value and interest to your outdoor space with a Superior Shelter. You can trust us to bring you a unique, durable, and attractive structure to meet the needs of your outdoor area.



for more Skyspan





# **Skyspan** | srpskyspan.com

Finding the perfect commercial umbrellas for your outdoor setting is easier than ever! The stunning Skyspan line of products include a wide range of styles and sizes that is sure to be the perfect fit your space.





# Indoor Playgounds | srpindoorplay.com

In addition to our outdoor playground line, we offer equipment for indoor use as well. While the ceiling may be your limit for these permenant structures, the sky is the limit when it comes to your creativity!













# **Site Amenities** | srpsiteamenities.com

We offer comfortable, durable, and affordable benches, tables, and trash receptacles. With over 1,000 products in different frame styles, metal patterns, and color choices, you can easily achieve a distinctive look for your space.







for more amenities





Children and Standard Tables and Picnic Tables



Children and Standard Benches





Children and Standard Receptacles



**3 Row**Available in low rise and tip and roll.
Low rise shown.



**4 Row**Available in low rise only.



**5 Row**Available in non-elevated, elevated, and transportable. Non-elevated shown.



**10 Row**Available in non-elevated, elevated, and transportable. Elevated shown.

#### bleacher shades —


Add a shade to keep patrons cool on hot summer days.



**T-Cantilever**Use to shade 3, 4, 5, and 10 row bleachers.



**Hanging Cantilever**Use to shade 3, 4, and 5 row bleachers.



**Suspended Cantilever**Use to shade 10 row bleachers.

156 Playgrounds | 800.327.8774 | Visit us online for exclusive resources!



# Dog Play | srpplayground.com

Dog play provides dogs of all sizes and confidence levels the exercise they need to grow their minds and bodies. Available in a wide variety of colors; see page 164.

# **RE-DESIGNED!** Best Selling Components

- Designed for commercial use
- $\bullet$  100% recycled HDPE posts and frame
- UV stabilized roto-molded plastic components with anti-static inhibitors
- Durable and UV stabilized HDPE plastic panels
- All prices listed are MSRP
- More components online!



Through the Target
RECF0006XX



Camel Hump Climber RECF0001XX \$2,310



Nice Turn RECF0013XX \$1,363

for more Dog Play



Home Sweet Home RECF0010XX \$1,956



Limbone Anyone RECF0002XX \$840



Over and Under RECF0012XX \$330

## **RE-DESIGNED!** Featured Dog Play Packages

#### Why purchase as a package?


- Save money
- Entertain and challenge dogs with a variety of pieces
- Cater to dogs of all abilities and confidence levels

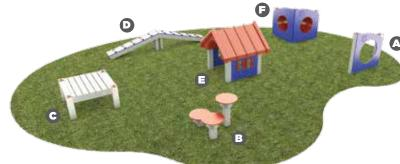
#### Master Companion ▶

Advanced Course - RECF0016XX \$7,737

**Use Zone:** 44′ x 34′

Includes: A. Through the Target, B. Dog Log, C. Walk the Plank, D. Limbone Anyone, E. Over and Under, F. Home Sweet Home





#### **■ Puppy Paradise**

Beginner Course - RECF0018XX \$7,322

**Use Zone:** 32' x 37'

Includes: A. Jump Through, B. Stepping Up, C. Lets Rest, D. Camel Hump Climber, E. Home Sweet Home, F. Nice Turn

# **Select Dog Play Amenities**

Enhance your dog park with comfortable benches and matching trash receptacles. Heavy-duty steel coated with your choice of textured polyethylene color keeps your site amenities maintenance-free for years. Basic amenities offer festive logo designs, while custom options allow you to personalize amenities to your facility. **More amenities online!** 











#### **Custom Amenities**

| Description          | Item Number                 | MSRP    |
|----------------------|-----------------------------|---------|
| 6' Bench             | B6WBCLASSIC-CUST-DP         | \$1,031 |
| 32 Gallon Receptacle | TR32AVEPERF-(%)-LNR-CUST-DP | \$582   |

Bench is portable and pre-drilled with holes for optional surface mounting.

A one-time \$100 logo set-up fee applies to custom amenities.

#### To order amenities:

(?) = Mounting options. Add the correct suffix to the (?) in each product number using this key: P = PORTABLE S = INGROUND SM = SURFACE

(!) = Logo option. Add the correct suffix of PAWS or BONES to the (!) in each product number.

(%) = Dome top options. Add the correct suffix to the (%) in each product number using this key: PD = PLASTIC DOME SD = STEEL DOME
Optional colored backplate can be added to amenities. Add \$50 per bench and \$25 per trash receptacle.



# Playground Surfacing

The surface around playground equipment is a critical aspect of play environment. Since safety is our first concern, we recommend only surface materials that have proven track records — not just at the time of installation but over several years and conditions. Rubber surfacing products we offer don't contain containments that are harmful to children.

# **Engineered Wood Fiber**

- Most economical (initially)
- ADA Compliant
- Locally sourced (actual content varies)
- Superior drainage bases recommended to protect your investment





## Loose Fill Recycled Rubber Mulch

- Non-porous to benefit soil moisture and reduce fungus growth
- ADA Compliant





















to protect your investment

Drainage bases are recommended







# Timbers & ADA Ramps

Superior's durable, safe, and easy install-timbers are designed to surround loose-fill surfacing. These timbers are made from HDPE plastic and used to enhance the look of playgrounds without compromising children's safety. Need to meet ADA compliances? We're here to help! Our ADA access ramps are fabricated with the same quality HDPE plastic as the timbers. Additional details for the ramps are listed below.





|  |            | Description                       | Details   | Item Number | MSRP Ea. |  |  |  |
|--|------------|-----------------------------------|---|-------------|----------|--|--|--|
|  | A          | 4' Reversible<br>Landscape Timber | Uses BLTH Timber Stake                            | RLT         | \$36     |  |  |  |
|  | В          | 4' long, 12" tall                 | Uses LTH Hardware,<br>Black Only                  | LT-4        | \$35     |  |  |  |
|  |            |                                   | Uses LTH Hardware, Any<br>plastic color on p. 164 | LT-4XX      | \$51     |  |  |  |
|  |            |                                   | Includes 1 LTH Stake,<br>Black only               | 90022004XX  | \$43     |  |  |  |
|  | С          | 4' long, 8" tall                  | Uses LTH Timber Stake                             | LT-4-8      | \$37     |  |  |  |
|  | <b>D</b> 6 | 6' long, 12" tall                 | Uses LTH Hardware,<br>Black Only                  | LT-6        | \$48     |  |  |  |
|  |            |                                   | Uses LTH Hardware, Any<br>plastic color on p. 164 | LT-6XX      | \$74     |  |  |  |
|  |            |                                   | Includes Two LTH Stakes,<br>Black Only            | 90022006XX  | \$66     |  |  |  |
|  | E          | 30" Timber Stake                  |   | LTH         | \$9      |  |  |  |
|  | F          | 24" Timber Stake                  |   | BLTH        | \$7      |  |  |  |
|  |            |                                   |   |             |          |  |  |  |











# **ADA Access Ramps**

- Add an access ramp for easier access to your play environment
- Single includes 4 stakes, double includes 6 stakes
- Available in any plastic color shown on p. 164
- 48" x 120"

| Description | Item Number | MSRP  |
|-------------|-------------|-------|
| Double      | 90022007XX  | \$950 |
| Single*     | 90022008XX  | \$503 |

#### **Rubber Tiles**

- Low maintenance
- Best wheelchair access
- Available in various thicknesses
- Available in 2' x 2' squares





# Poured in Place (PIP)

- Low maintenance
- Best wheelchair access
- Ability to add graphics or designs
- More colors available, ask for more information
























Ask your SRP Certified Partner for more information.



Flagstone

**Cushion Course** 







Flexstone

# **Quality, Standards and Guidelines**



#### **American Society for Testing and Materials**

The American Society for Testing and Materials is an independent and world renowned developer of technical standards utilized in testing a multitude of products. ASTM's F15.29 committee, met consistently for over a decade in the continual development of the F1487 Standard Consumer Safety Performance Specifications for Playground Equipment for Public Use. The current version is F1487-11, published in 2011.



#### Access Board (ADAAG)

Guidance Available on Play Area Guidelines: http://www.access-board.gov/news/playguide.htm

Access Board (The United States Architectural and Transportation Barriers Compliance Board) has completed Accessibility Guidelines for Play Facilities as set forth in the Americans with Disabilities Act of 1990. The Final Report of the Regulatory Negotiation Committee is available via the Internet.



#### IPEMA™

In the interest of playground safety, the International Play Equipment Manufacturers Association (IPEMA) provides a Third Party Certification Service whereby a designated independent laboratory, TÜV SÜD America Inc., (TÜV), validates an equipment manufacturer's certification of conformance to the ASTM F1487 Standard Consumer Safety Performance Specification for Playground Equipment for Public Use, except sections 7.1.1, 10 & 12.6.1; to CAN/CSA Z614 Children's Playspaces and Equipment, except clauses 9.8, 10 and 11; or both. A list of current validated products may be viewed at www.ipema.org.



#### **U.S. Consumer Safety Product Commission**

Handbook for Public Playground Safety: http://www.cpsc.gov/cpscpub/pubs/325.pdf

# **How We Are Exceeding Industry Standards**




#### To ensure the safe play of your children, we offer:

- 110 years of combined playground manufacturing experience
- Quality control inspection on all parts and shipments
- In-house production of most products and made in the USA
- All products must pass inspection in our IPEMA Certified in-house testing facility
- Network of top-quality SRP Certified Partners
- Local field factory trained installation technicians
- All products meet or exceed CPSC, ASTM and ADA Safety Guidelines
- On-staff NPSI and CPSI Certified employees
- Quality designed products
- Clean, "no clamp, no clutter" look
- Direct connect component attachment system

 Constructed from Allied heavy wall galvanized steel tubing in the industry. Allied's patented Flo-Coat® process uses the triple-coat corrosion protection. This triple layer protection (zinc, conversion coating and clear organic topcoat) provides a smooth, shiny product appearance that is unmatched in terms of strength and durability and up to 25% more.

**Ask your SRP Certified Partner if you have any questions.** More information can be found on our website, srpplayground.com.



# **Superior Warranty**

#### Our warranty guarantees years of unlimited fun!

- Lifetime\* warranty on steel posts, all stainless steel hardware, component clamps and aluminum post caps
- 25 Year Limited warranty on recycled posts
- 15 Year Limited warranty on pipes, rungs, loops and rails, roto-molded plastics, HDPE plastic sheets, punched steel decks
- 10 Year Limited warranty on Shade fabric
- \* For the purpose of this warranty, lifetime encompasses no specific term of years, but rather that seller warrants to its original customer for as long as the original customer owns the product and uses the product for its intended purpose that the product and all parts will be free from defects in materials and manufacturing workmanship. This warranty does not cover damage caused by vandalism, misuse or abuse, altered or modified parts, or cosmetic damage such as scratches, dents, or fading or weathering and normal wear and tear. This warranty is valid only if the structures are installed in conformity with instructions provided by Superior Recreational Products using approved Superior Recreational Products parts. Superior Recreational Products will deliver the repaired or replacement part or parts to the site free of charge, but will not be responsible for labor or the labor costs of replacement. Warranty claims must be filed within the applicable warranty period and accompanied by a sales order or invoice number.

covered above

Stainless Steel Series Powered by Playdale Playgrounds: Playdale Playgrounds warrants its products to the original customer to be free from structural failure due to defect in materials or workmanship during normal use and installation in accordance with the published specifications. The warranty shall commence on the date of the invoice and terminate at the end of the period on the full warranty statement. The warranty is valid only if the products are installed properly and in conformance of the specifications, installation guides, Playdale Playgrounds design layout, and properly maintained in accordance with the maintenance schedule provided within the installation instructions.

Playdale Playgrounds reserves the right to accept or reject any claim in whole or in part. Playdale Playgrounds will not accept the return of any product without prior approval by Playdale management.

Warranty Exclusions: This warranty does not cover: cosmetic defects, such as scratches, dents, marring, or fading; damage due to incorrect installation, vandalism, misuse, accident, wear and tear from normal use, exposure to extreme weather; immersion in salt or chlorine water, unauthorized repair or modification, abnormal use, lack of maintenance, or other cause not within Playdale's control. The warranty does not cover damages due to "Acts of God", such as hail, flooding, lightning, tornadoes, sandstorms, earthquakes, mudslides, and windstorms.

# **How to Buy**

#### **SRP Certified Partner**

Our Certified Partners have extensive knowledge and training in all Superior products. You can also expect for the installation process to be top notch. With the Certified Partner logo, you can trust that you'll be provided with the best customer service and high quality products where you can *play, relax, and live*.

#### BuvBoard

BuyBoard is an online purchasing cooperative that gives its customers access to thousands of items that have gone through a competitive procurement process. Members include school districts, cities, counties, universities, other governmental agencies, and non-profit organizations.

#### Marlin Leasing

Marlin provides commercial equipment financing. They focus on small and mid-size businesses. Their customers include equipment dealers, manufacturers, distributors and small business establishments.

#### TCPN

The Cooperative Purchasing Network simplified the cooperative purchasing process as simple as possible. Many of SRP's products are available via this program.

#### **HGACBuy**

SRP has been fully evaluated and approved as a supplier to HGACBuy, which is a government operated purchasing cooperative that any state and local government can use.

• 5 Year Limited warranty on Site Amenities, cables

• 3 Year Limited warranty on "The Original KidCenter™"

• 1 Year Limited warranty on moving parts, materials not









# **Pricing Policy**

All prices are F.O.B. factory and do not include freight, shipping & handling, surfacing, or applicable taxes. All prices listed were current at the time of printing and in U.S. currency. Prices are subject to change without notice.

162 Playgrounds | 800.327.8774 | Visit us online for exclusive resources!

# **Standard Color Options**

#### **Roto-Molded Plastic**



#### HDPE Panels Available in 1- and 2-color



#### **Powder Coat/Metal Colors**



#### **Shade Colors**



Green\*

Green



















# Recycled **Decks & Posts**





#### Decks, Bridges, and Stairs







# **Popular Color Schemes**





# Fresco Gray















# Black



Royal Blue

Circus









## Forest







#### **NEW!** Plum



**164** Playgrounds | **800.327.8774** | Visit us online for exclusive resources!



1050 Columbia Drive Carrollton, GA 30117 800.327.8774 770.832.6660 srpplayground.com

Playgrounds

Made in the USA











